

ENVIRONMENTAL PRODUCT DECLARATION

In accordance with EN 15804 and ISO 14025

WEBER JB 600/3

Date of issue: 2020-01-29 Validity: 5 years

Valid until: 2025-01-22

Scope of the EPD: Lithuania and Latvia





The environmental impacts of this product have been assessed over its whole life cycle. Its Environmental Product Declaration has been verified by an independent third party.

Registration number
The International EPD® System:

S-P-01690

Publisher: The Norwegian EPD Foundation Registration number: NEPD-2046-918-EN





THE INTERNATIONAL EPD® SYSTEM



We care about people and their environment

At Weber, we believe that what matters most in the construction industry is to care about people and their environment. Weber is a world leader in industrial mortars with expertise and knowledge throughout the world. Weber is made up of 10,000 people in 62 countries supported by almost 200 production units with an annual turnover over €2 billion. Weber's services and solutions aim to help customers save time, feel confident and comfortable, be successful in their work and grow their business.

Our brand promises:

- **Well-being:** We care for the safety and benefit of all. Making lives easier, more convenient and more comfortable.
- **Empathy:** We care about people. Listening to what matters to people and taking into account theirs needs. Helping everyone to grow. Responding to the multiplicity of challenges in today's world, and adapting to the diversity of the lives that populate it.
- **Long-lasting:** We care about today. But also for the future. Taking responsibility to lead the change and build a tomorrow that is in harmony with its environment.

Our commitments:

Develop sustainable and comfortable solutions that guarantee the wellbeing of both individuals and society as a whole, these are the fundamentals of the Saint-Gobain brand promise. They are also the basis of the Group's Corporate Social Responsibility (CSR), through commitments made to our teams, customers and local communities.

Site-related information: Neveronys plant

Quality management system: ISO 9001:2015

Environment management system: ISO 14001:2015

Health and Safety management system: OHSAS 18001:2007



General information

Manufacturer: SAINT-GOBAIN STATYBOS GAMINIAI, UAB, Neveronys plant, Lithuania (Weber Saint-Gobain).

Programme used: The International EPD® System. More information at www.environdec.com

PCR identification: The International EPD® System PCR 2012:01 Construction products and construction services version 2.3.

UN CPC Code: 37510 Non-refractory mortars and concretes

Owner of the declaration: SAINT-GOBAIN STATYBOS GAMINIAI, UAB

Product / product family name and manufacturer represented: This EPD describes the environmental impacts of 1kg of mortar weber JB600/3 manufactured at Neveronys site

EPD® prepared by: Laima Biezumaitė-Ancevičienė (SAINT-GOBAIN STATYBOS GAMINIAI), Patricia Jiménez Diaz (Saint-Gobain LCA central team).

Contact: Laima Biezumaitė-Ancevičienė, Laima.Biezumaite@saint-gobain.com

Declaration issued: 2020-01-29, valid until: 2025-01-22

Demonstration of verification: an independent verification of the declaration was made, according to ISO 14025:2010. This verification was external and conducted by a third party, based on the PCR mentioned above (see information below).

CEN standar	d EN 15804 served as the core PCR
EPD Program operator	International EPD System. Operated by EPD® International AB http://www.environdec.com/
PCR review conducted by	The Technical Committee of the International EPD® System. Chair: Massimo Marino. Contact via info@environdec.com
Independent verification of the declaration and data, according to ISO 14025	Internal □ External ⊠
Third party verifier	Marcel Gomez Marcel Gómez Consultoria Ambiental (www.marcelgomez.com) Tlf 0034 630 64 35 93 Email: info@marcelgomez.com
Accredited or approved by	The International EPD System



Product description

Product description and description of use:

Weber JB600/3 is a non-shrink grouting mortar. Salt and frost resistant, easy flowing compound, class R4 rapidly strengthening compound the volume of which expands slightly prior to setting. Strength class C50/60-4 according to SFSEN 206. Maximum grain size 4 mm.

Applications:

- Installation, pointing and second stage concrete application of concrete elements
- Anchorage soldering
- Difficult second stage and filler concrete applications in small spaces

Exposure classes: XF4, XC4, XS3, XD3, XA1 (XA2).

Product fulfils the requirements of R4-class according to SFS-EN 1504-3, cementitious non-shrink grout to be used in accordance with concrete repair principles 3.2 or 4.4.

Technical data/physical characteristics									
Adhesion strength 28 days	> 2.0 MPa	EN 1542							
Compressive strength 28 days	Approx. 70 MPa	EN 12190							
Unrestrained shrinkage	0.7 mm/m	EN 12617-4							
Resistance to fire	Class A1	EN 13295							
Modulus of elasticity	> 20 GPa	EN 13412							
Expansion (early age)	Approx. +1%	-							

Description of the main product components and/or materials:

All raw materials contributing more than 5% to any environmental impact are listed in the following table.

Component Category	Component specification	Amount (%)
Aggregate	Sand	50-90 %
Binder	OPC type I	25-50 %

PARAMETER	VALUE (expressed per declared unit)
Quantity of mortar	1 kg
Packaging for the transportation and distribution	Polyethylene film: 0.34 g/kg Paper bag: 3.15 g/kg Pallet: 25 g/kg
Product used for the installation	Energy: 0.0072 MJ/kg Water: 0.11 l/kg

During the life cycle of the product any hazardous substance listed in the "Candidate List of Substances of Very High Concern (SVHC) for authorization" has been used in a percentage higher than 0.1% of the weight of the product.

The verifier and the program operator do not make any claim nor have any responsibility of the legality of the product.



LCA calculation information

DECLARED UNIT	1 kg of weber JB600/3
SYSTEM BOUNDARIES	Cradle to gate with options
REFERENCE SERVICE LIFE (RSL)	50 years
CUT-OFF RULES	Life Cycle Inventory data for a minimum of 99% of total inflows to the upstream and core module shall be included and at least 95% at the module level. Flows related to human activities such as employee transport are excluded. The construction of plants, production of machines and transportation systems are excluded
ALLOCATIONS	Based on mass repartition The polluter pays and modularity principles have been followed.
GEOGRAPHICAL COVERAGE AND TIME PERIOD	Data included is collected from one production site in Neveronys plant (SAINT-GOBAIN STATYBOS GAMINIAI, UAB) Production year from 2018 Background data: Ecoinvent (from 2015 to 2018) and GaBi (from 2013 to 2018)

According to EN 15804, EPD of construction products may not be comparable if they do not comply with this standard. According to ISO 21930, Environmental Product Declarations within the same product category from different programs may not be comparable.

Life cycle stages

Flow diagram of the Life Cycle



Figure 1: Life Cycle illustration of a product for construction



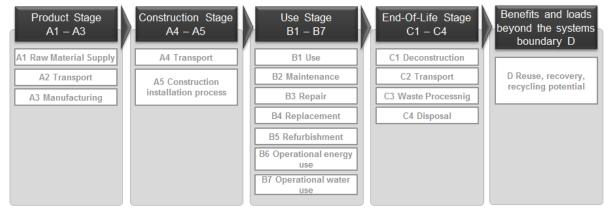


Figure 2: Cradle to gate with option analysis taking into account all stages of the Life Cycle product

Product stage, A1 - A3

Description of the stage:

The product stage of the Weber products is subdivided into 3 modules A1, A2 and A3 respectively "Raw material supply", "transport" and "manufacturing".

The aggregation of the modules A1, A2 and A3 is a possibility considered by the EN 15 804 standard. This rule is applied in this EPD.

Raw material supply - A1

This part takes into account the extraction and processing of all raw materials and energy which occurs upstream to the studied manufacturing process.

Specifically, the raw material supply covers sourcing (quarry) and production of all binder components and additives (e.g. sand, cement, rheology agent and others).

Transport to manufacturer - A2

The raw materials are transported to the manufacturing site. In this case, the modelling includes road/boat transportations (average values) of each raw material.

Manufacture - A3

This module includes manufacturing of products but also besides on-site activities such as drying, storing, mixing, packing and internal transportation.

The manufacturing process also collect data on the combustion of refinery products, such as diesel and gasoline, related to the production process.

Use of electricity, fuels and auxiliary materials in the production is taken into account too. The environmental profile of these energy carriers is modeled for local conditions.

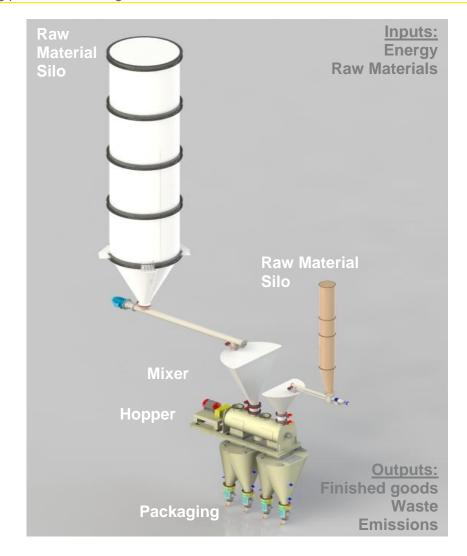
Packaging-related flows in the production process and all up-stream packaging are included in the manufacturing module, i.e. wooden pallets, paper sack and LDPE film.

Apart from production of packaging material, the supply and transport of packaging material are also considered in the LCA model. They are reported and allocated to the module where the packaging is applied. Data on packaging waste created during this step are then generated.

It is assumed that packaging waste generated in the course of production and up-stream processes is 100% collected and either recycled or incinerated with energy recovery.

SAINT-GOBAIN

¹ Included Transport



Construction process stage, A4 - A5

Description of the stage:

Transport – A4

This module includes transport from the production gate to the building site.

Transport is calculated on the basis of a scenario with the parameters described in the following table.

Transport to the building site:

PARAMETER	VALUE (expressed per declared unit)
Fuel type and consumption of vehicle or vehicle type used for transport e.g. long distance truck, boat, etc.	48.2l per truck per 100km with payload 24t per 100 km and forward real load 24t
Distance	200 km
Capacity utilisation (including empty returns)	67% capacity utilization in mass including 0% of empty returns in mass
Bulk density of transported products	2200 kg/m3
Volume capacity utilisation factor	1 (by default)



Construction installation process – A5

For the implementation of the product, mixer pump equipment is generally used for high volume purposes. Smaller volumes are mixed and applied according to local circumstances. A pump is generally used. The energy to run different equipment has been accounted for in relation to the product type and different uses.

During installation and construction, 1 % of the material amount is estimated to be wasted through excess preparation and cleaning processes. The losses are considered as landfilled. Within module A5, site-related packaging waste processing is included in the LCA.

End-of-life of packaging materials is reported and allocated to the module where it arises. Packaging materials are considered 100 % collected and recycled. Wooden pallets are considered recycled in established systems.

Installation in the building:

installation in the building.	
PARAMETER	VALUE (expressed per declared unit)
secondary materials for installation (specified by materials)	none
Water use	0.11 liters/kg
Other resource use	none
Quantitative description of energy type (regional mix) and consumption during the installation process	0.0072 MJ/kg (Lithuania mix)
Wastage of materials on the building site before waste processing, generated by the product's installation (specified by type)	0.01 kg (1%)
Output materials (specified by type) as results of waste processing at the building site e.g. of collection for recycling, for energy recovering, disposal (specified by route)	Polyethylene film: 0.34 g/kg Paper bag: 3.15 g/kg Pallet: 25 g/kg Packaging and pallets are sent to recycled
Direct emissions to ambient air, soil and water	None

Use stage (excluding potential savings), B1 - B7

Description of the stage:

The use stage is divided into the following modules:

Use - B1

Maintenance - B2

Repair - B3

Replacement - B4

Refurbishment - B5

Operational energy and water use – B6 and B7

Once installation is complete, no actions or technical operations are required during the use stages until the end of life stage. The product does not require any energy, water or material input to keep it in working order. Furthermore, it is not exposed to the indoor atmosphere of the building, nor is it in contact with the circulating water or the ground.

The product covered by this EPD does not require any maintenance as it is aimed for weber mortar. In addition, due to the product durability; maintenance, repair, replacement or restoration are irrelevant in the specified applications. Declared product performances therefore assume a working life that equals



the building's lifetime. For this reason, no environmental loads are attributed to any of the modules between B1 and B5.

End-of-life stage C1 - C4

Description of the stage:

Landfill is considered to be the worst scenario.

The end-of-life stage is divided into the following modules:

Deconstruction - C1

The de-construction and/or dismantling of the product take part of the demolition of the entire building. In our case, the environmental impact is assumed to be very small and can be neglected.

Transport to waste processing – C2

The model use for the transportation is applied (cf. table below).

Waste processing - C3

The product is considered to be landfilled without reuse, recovery or recycling. It is classified as 'non-hazardous waste' in the European list of waste products.

Disposal -C4

The impact of landfill is taken into account according to available data.

Additional technical information of End-of-life:

PARAMETER	VALUE (expressed per declared unit)
Collection process specified by type	1 kg collected with mixed construction waste.
Recovery system specified by type	0% of waste
Disposal specified by type	100 % (1 kg) product to municipal landfill
Assumptions for scenario development (e.g. transportation)	Average truck trailer with 27t payload, diesel consumption 38l/100km; 25km distance to landfill

Reuse/recovery/recycling potential, D

Post-consumer recycling scenarios are not considered within this EPD.



LCA results

Description of the system boundary, X = Included in LCA, MND = Module Not Declared

CML 2001 (version April 2013) has been used as the impact model. Specific data has been supplied by the plant, and generic data come from GABI and Ecoinvent databases.

All emissions to air, water, and soil, and all materials and energy used have been included.

Resume of the LCA data results are detailed on the following tables and they refer to a declared unit of 1kg of weber JB600/3.

	RODU STAGI	-		CONSTRUCTIO N STAGE		USE STAGE								F LIF AGE	BENEFITS AND LOADS BEYOND THE SYSTEM BOUNDAR Y	
Raw material supply	Transport	Manufacturing	Transport	Construction-Installation process	Use	Maintenance	Repair	Replacement	Refurbishment	Operational energy use	Operational water use	De-construction demolition	Transport	Waste processing	Disposal	Reuse-recovery
A1	A2	АЗ	A4	A5	B1	B2	ВЗ	В4	B5	B6	В7	C1	C2	C3	C4	D
Χ	Χ	Χ	Χ	X	Χ	Χ	Χ	Χ	Χ	Χ	Χ	Χ	Χ	Χ	Χ	MND



ENVIRONMENTAL IMPACTS																
	Product stage	Constr proces	ruction s stage		Use stage								End-of-life stage			
Parameters	A1/A2/A3	A4 Transport	A5 Installation	B1 Use	B2 Maintenance	B3 Repair	B4 Replacement	B5 Refurbishment	B6 Operational energy use	B7 Operational water use	C1 Deconstruction / demolition	C2 Transport	C3 Waste processing	C4 Disposal	D Reuse, recovery, recycling	
Global Warming Potential	3,61E-01	1,06E-02	9,77E-03	0	0	0	0	0	0	0	4,83E-03	1,32E-03	0	1,72E-02	NMD	
(GWP) - kg CO2 equiv/FU	The global warming potential of a gas refers to the total contribution to global warming resulting from the emission of one unit of that gas relative to one unit of the reference gas, carbon dioxide, which is assigned a value of 1.															
	1,57E-08	1,62E-18	3,32E-10	0	0	0	0	0	0	0	6,59E-19	3,27E-19	0	9,62E-17	NMD	
Ozone Depletion (ODP) kg CFC 11 equiv/FU	Destruction of the stratospheric ozone layer which shields the earth from ultraviolet radiation harmful to life. This destruction of ozone is caused by the breakdown of certain chlorine and/or bromine containing compounds (chlorofluorocarbons or halons), which break down when they reach the stratosphere and then catalytically destroy ozone molecules.															
Acidification potential (AP)	9,14E-04	1,33E-05	3,13E-05	0	0	0	0	0	0	0	1,70E-05	5,34E-06	0	9,82E-05	NMD	
kg SO2 equiv/FU	Acid depositions have negative impacts on natural ecosystems and the man-made environment incl, buildings. The main sources for emissions of acidifying substances are agriculture and fossil fuel combustion used for electricity production, heating and transport.															
Eutrophication potential (EP) kg (PO4)3 equiv/FU	1,85E-04	2,75E-06	6,15E-06	0	0	0	0	0	0	0	9,88E-07	1,35E-06	0	1,11E-05	NMD	
ing the cryo equition of			Exc	essive enric	hment of wa	ters and cor	ntinental sur	aces with n	utrients, and	the associa	ted adverse	biological ef	fects.			
Photochemical ozone creation (POPC)	4,35E-06	1,09E-06	2,21E-06	0	0	0	0	0	0	0	1,14E-06	2,18E-07	0	8,09E-06	NMD	
Ethene equiv/FU			The reaction	n of nitrogen			,	,	the light end	0,		a photocher	mical reacti	on.		
Abiotic depletion potential for non-fossil ressources (ADP-elements) - kg Sb equiv/FU	1,62E-08	1,41E-10	9,68E-10	0	0	0	0	0	0	0	1,20E-10	1,14E-10	0	5,86E-09	NMD	
Abiotic depletion potential for fossil ressources (ADP-fossil	1,89E+00	1,48E-01	7,47E-02	0	0	0	0	0	0	0	6,02E-02	1,78E-02	0	2,29E-01	NMD	
fuels) - MJ/FU				Consu	imption of no	on-renewabl	e resources	thereby low	vering their a	vailability fo	r future gen	erations.				

RESOURCE USE

Product Construction stage process stage							Use stage					ery,			
Parameters	A1 / A2 / A3	A4 Transport	A5 Installation	B1 Use	B2 Maintenance	B3 Repair	B4 Replacement	B5 Refurbishment	B6 Operational energy use	B7 Operational water use	C1 Deconstructio n / demolition	C2 Transport	C3 Waste processing	C4 Disposal	D Reuse, recovery, recycling
Use of renewable primary energy excluding renewable primary energy resources used as raw materials - MJ/FU	2,31E-01	3,39E-03	1,53E-02	0	0	0	0	0	0	0	1,96E-04	1,06E-03	0	3,02E-02	NMD
Use of renewable primary energy used as raw materials MJ/FU	1,51E-02	0	2,96E-04	0	0	0	0	0	0	0	0	0	0	0	NMD
Total use of renewable primary energy resources (primary energy and primary energy resources used as raw materials) <i>MJ/FU</i>	2,61E-01	3,39E-03	1,56E-02	0	0	0	0	0	0	0	1,96E-04	1,06E-03	0	3,02E-02	NMD
Use of non-renewable primary energy excluding non-renewable primary energy resources used as raw	2,05E+00	1,48E-01	8,12E-02	0	0	0	0	0	0	0	6,04E-02	1,79E-02	0	2,37E-01	NMD
Use of non-renewable primary energy used as raw materials MJ/FU	1,27E-02	0	2,48E-04	0	0	0	0	0	0	0	0	0	0	0	NMD
Total use of non-renewable primary energy resources (primary energy and primary energy resources used as raw materials) - MJ/FU	2,06E+00	1,48E-01	8,15E-02	0	0	0	0	0	0	0	6,04E-02	1,79E-02	0	2,37E-01	NMD
Use of secondary material kg/FU	0	0	0	0	0	0	0	0	0	0	0	0	0	0	NMD
Use of renewable secondary fuels- MJ/FU	0	0	0	0	0	0	0	0	0	0	0	0	0	0	NMD
Use of non-renewable secondary fuels - MJ/FU	0	0	0	0	0	0	0	0	0	0	0	0	0	0	NMD
Use of net fresh water - m3/FU	2,17E-04	1,13E-06	1,27E-04	0	0	0	0	0	0	0	3,60E-07	1,79E-06	0	5,97E-05	NMD

WASTE CATEGORIES Product Construction Use stage End-of-life stage process stage D Reuse, recovery, recycling B4 Replacement B6 Operational energy use B7 Operational water use **Parameters** Hazardous waste disposed 2,81E-09 5,31E-10 1,71E-10 0 0 0 0 0 0 7,44E-12 9,93E-10 0 4,05E-09 NMD kg/FU Non-hazardous(excluding inert) waste disposed 1,79E-06 0 0 0 8.89E-06 0 1,37E-04 2.23E-02 0 1,51E-06 1,10E+00 NMD kg/FU Radioactive waste disposed 5,76E-05 1,73E-07 2,35E-06 0 0 0 0 0 0 7,45E-08 0 3,15E-06 NMD 0 3,66E-08 kg/FU

OUTPUT FLOWS Construction Use stage End-of-life stage D Reuse, recovery, recycling process stage B4 Replacement B6 Operational energy use B7 Operational water use C3 Waste processing **Parameters** Components for re-use NMD kg/FU Materials for recycling 5,80E-04 1,70E-02 NMD kg/FU Materials for energy recovery NMD kg/FU Exported energy, detailed by NMD energy carrier MJ/FU

Environmental parameters description

Environmental impacts

Global warming potential

C02 The global warming potential of a gas refers to the total contribution to global warming resulting from the emission of one unit of that gas relative to one unit of the reference gas CO₂, which is assigned a value of 1. For example, if CH₄ (methane) has a global warming potential of 21, it means that 1kg of methane has the same impact on climate change as 21kg of CO2 and thus 1kg of CH4 would count as 21kg of CO₂ equivalent.

Ozone Depletion

Ozone depletion is the destruction of the stratospheric ozone layer which shields the earth from UV radiation harmful to life.

Acidification potential

Acid depositions have negative impacts on natural ecosystems and the man-made environment, incl. buildings. The main sources for emissions of acidifying substances are agriculture and fossil fuel combustion used for electricity production, heating and transport.

Eutrophication potential

It corresponds to an excessive enrichment of waters and continental surfaces with nutrients, and the associated adverse biological effects.

Photochemical ozone creation

Chemical reactions brought about by the light energy of the sun. The reaction of nitrogen oxides with hydrocarbons in the presence of sunlight to form ozone is an example of a photochemical reaction. It corresponds to the pollution of the air at ground level.

Abiotic depletion potential for fossil and non-fossil resources

The abiotic depletion potential is the consumption of non-renewable resources, thereby lowering their availability for future generations.

Resource Use

Use of primary energy resources



Renewable energy is energy from nonfossil sources (wind, solar, geothermal,

Renewable resource is a resource that is grown, naturally replenished or naturally cleansed, on a human time scale.



Non-Renewable energy is energy from sources which are not defined as renewable energy sources.

Non-renewable resource is resource that exists in a finite amount that cannot be replenished on a human scale.

Use of secondary material

Secondary material is material recovered from previous use or from waste which substitutes primary materials. Materials recovered from previous use of from waste from one product system and used as an input in another product system are secondary materials (recycled scrap metal, recycled plastic, recycled wood chips, etc.)

Use of secondary fuels

Secondary fuel is fuel recovered from previous use or from waste which substitutes primary fuels. Any combustible material recovered from previous use or from waste from the previous product



system and used as a fuel in a following system is a secondary fuel (e.g. solvents, used tyres, used oil, etc.)

Use of net fresh water

Fresh water is naturally occurring water on the Earth's surface (ice, lakes, rivers, groundwater, etc.) It is generally characterized by having low concentrations of dissolved salts; the term specifically excludes seawater and brackish water.

Waste categories



Hazardous waste disposed

This kind of waste poses substantial or potential threats to public health or the environment

Non-hazardous waste disposed

This kind of waste is a waste that can burn, produce chemical, physical or biological reaction but without being hazardous or toxic for human health (e.g. PE, PVC, PS, metals, non-treated wood, construction waste mixed with non-mineral waste without any hazardous substance inside, etc.).

Radioactive waste disposed

These kinds of wastes contain radioactive material. Radioactive wastes are usually by-products or nuclear power generation and other applications of nuclear fission or nuclear technology, such research and medicine. Radioactive waste is hazardous to most forms of life and the environment, and is regulated by government in order to protect human health and the environment.

Output flows

Components for re-use

To re-use is to use again after it has been used: this includes conventional reuse where the item is used again for the same function and new-life reuse where it is used for a different function.

Material for recycling

In contrast with re-use, recycling is the breaking down of the used item into raw materials which are used to make new items.

Materials for energy recovery

It includes any technique or method of minimizing the input of energy to an overall system by the exchange of energy from one sub-system to another.

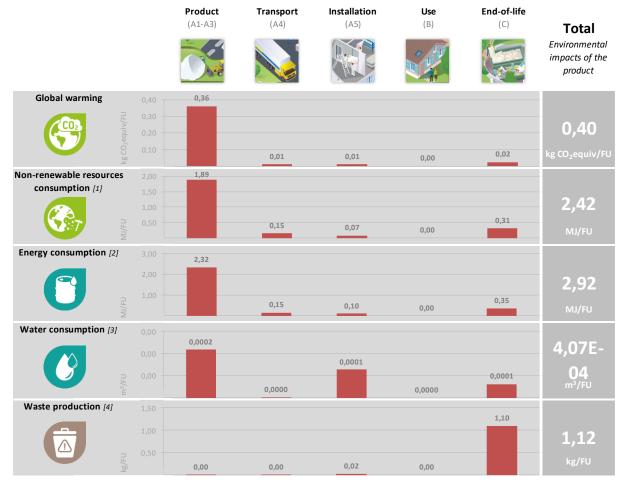
Exported energy

It relates to energy exported from waste incineration and landfill



LCA results interpretation

The following figure refers to a declared unit of 1kg of weber JB600/3.



- [1] This indicator corresponds to the abiotic depletion potential of fossil resources.
- [2] This indicator corresponds to the total use of primary energy.
- [3] This indicator corresponds to the use of net fresh water.
- [4] This indicator corresponds to the sum of hazardous, non-hazardous and radioactive waste disposed.

Comments:

With the graphic view above, it is possible to assess which steps of the LCA are the most impacting for the chosen indicators

- The main environmental impacts of the product life cycle come from extraction and processing
 of raw materials (A1-A3). The Product stage is responsible for over 80% of the impact for
 following indicators: Global Warming, Non-renewable resources consumption, Energy
 consumption and Water consumption.
- As expected, waste production is mainly generated (over 95 %) during the end-of-life stage with building demolition.
- Water is added at installation.
- The formula mix and distribution pattern have identifiable impacts on the total.



Additional information

Data Quality

Scope: Lithuania and Latvia

Period: 2018

Background information is taken from the GaBi or Ecoinvent database, trade association or suppliers

data.

Raw Materials	Generic database, trade association and supplier data
Production	Own specific data
Transport	Generic and specific data
Application	Generic and specific data
Life in Use	Generic data
End of Life	Generic data
Energy	Generic average country

Additional Norwegian requirement

Declaration of additional scenario information in A4

The transport to market (A4) on this EPD is calculated based on calculated distance for Lithuania and Latvia market - 200 km.

Additional information is given in the table below regarding distances to other relevant markets and calculation factors for converting A4 to the specific market. Impact figures for A4 shall be multiply by the multiplication factor below.

Country	Average distance	Multiplication factor
Lithuania and Latvia	200 km (truck)	1
Norway (Oslo)	1670 km (truck)	8,39

Electricity Greenhouse gas emissions from the use of electricity in the manufacturing phase

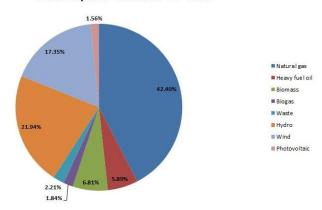
TYPE OF INFORMATION	DESCRIPTION
Location	Representative of average production in Lithuania (2018)
Geographical representativeness description	Split of energy sources in Lithuania - Natural gas: 42.4% - Oil: 5.89%% - Biomass:6.81% - Biogas: 1.84% - Waste: 2.21% - Hydro: 21.94% - Wind: 17.35% - Photo: 1.56%
Reference year	2016
Type of data set	Cradle to gate from GaBi database version 2018
Source	International Energy Agency -2015

The dataset used to model the renewable electricity mix used for these calculations come from thinkstep database.

DATA SOURCE	AMOUNT	UNIT
thinkstep (2018)	0.65	kg CO2 eq /KWh



Electricity Mix - Lithuania - LT - 2015



Dangerous substances

The product contains no substances given by the REACH Candidate list (of 15.01.2018) or the Norwegian priority list. (REACH registration number 01-2119472313-44-0039)

Indoor environment

Product is not relevant to the indoor air emissions.

References

- 1. EPD International (2017) General Programme Instructions for the International EPD® System. Version 2.5, dated 2017-12-11. www.environdec.com.
- 2. The International EPD System PCR 2012:01 Construction products and Construction services, Version 2.3
- 3. EN 15804:2012 + A1:2013 Sustainability of construction works Environmental product declarations Core rules for the product category of construction products
- 4. Product-Category Rules. NPCR 12 rev. Insulation materials, epd-norge.no, (2012)
- 5. ISO 14 025: environmental labels and declarations type III Environmental Declarations Principles and procedure (2009)
- 6. ISO 14 040: Environmental management Life Cycle Assessment Principles and framework (2006)
- 7. ISO 14 044: Environmental management Life Cycle Assessment Requirements and guidelines (2006)
- 8. ISO 14020:2000 Environmental labels and Declarations General principles
- 9. Saint-Gobain Environmental Product Declaration Methodological Guide for Construction Products, Version 3.0.1 (2013)
- 10. PCR EN 16757:2018 Sustainability of construction works Environmental product declarations
 Product Category Rules for concrete and concrete elements
- 11. LCA report, Information for the Environmental Product Declaration of weber product. SAINT-GOBAIN STATYBOS GAMINIAI UAB, December 2019







ANNEX 1

ANNEX 1: Self declaration from EPD owner Specific Norwegian requirements

1 Applied electricity data set used in the manufacturing phase

The electricity mix for the electricity used in manufacturing (A3) is the electricity grid mix

DATA SOURCE	AMOUNT	UNIT
thinkstep (2018)	0.65	kg CO2 eq /KWh

2 Content of dangerous substances

The product contains no substances given by the REACH Candidate list or the Norwegian priority list.

3 Transport from the place of manufacture to a central warehouse

Transport distance, and CO₂-eqv./DU from transport of the product from factory gate to central warehouse in Oslo shall be given. The following table shall be included in the EPD:

The transport to market (A4) on this EPD is calculated based on calculated distance for Lithuania and Latvia market - 200 km.

Additional information is given in the table below regarding distances to other relevant markets and calculation factors for converting A4 to the specific market. Impact figures for A4 shall be multiply by the multiplication factor below.

Country	Average distance	Multiplication factor
Lithuania and Latvia	200 km (truck)	1
Norway (Oslo)	1670 km (truck)	8,39





4 Impact on the indoor environment

Product is not relevant to the indoor air emissions.