

# **ENVIRONMENTAL PRODUCT DECLARATION**

This EPD is in accordance with ISO 14025 and EN 15804. Owner of the declaration: Program operator: Publisher: Declaration number: Issue date: Valid to:

Beer Sten AS The Norwegian EPD Foundation The Norwegian EPD Foundation NEPD-4060-3090-EN 19.12.2022 19.12.2027


# BeerEcoSten® Europe - The Norwegian Selection

BEER & LUNDHS Breeze ™ BEER & LUNDHS Earth ™ BEER & LUNDHS Night™ BEER & LUNDHS Sea ™ BEER & LUNDHS Sky™

BEER STEN AS Et trygt valg

# Beer Sten AS

www.epd-norge.no



# **General information**

#### Product

BEER & LUNDHS Breeze™ BEER & LUNDHS Earth™ BEER & LUNDHS Night™ BEER & LUNDHS Sea™ BEER & LUNDHS Sky™

### Program holder

 Næringslivets Stiftelse for Miljødeklarasjoner

 Postboks 5250 Majorstuen, 0303 Oslo

 Phone:
 +47 977 22 020

 e-mail:
 post@epd-norge.no

#### Declaration number

NEPD-4060-3090-EN

# This declaration is based on Product Category Rules:

EN 15804:2012+A1:2013 v.1.0 (24.11.2013). NPCR Part A v.1.0 for Construction products and services (07.04.2017). NPCR 018 v.1.0 Part B for natural stone products, aggregates and fillers (20.05.2020).

#### Statements:

The owner of the declaration shall be liable for the underlying information and evidence.

EPD Norway shall not be liable with respect to manufacturer, life cycle assessment data and evidences.

Declared unit:

Declared unit with option:

### Functional unit:

1 tonne of BeerEcoSten® installed in roads/pavements/parking lots/city squares/driveways/gardens/parks etc.

### Verification:

Independent verification of the declaration and data, according to ISO14025:2010

internal 🛛 external

Third party verifier:

Sie Vold

Mie Vold - LCA.no AS (Independent verifier approved by EPD Norway)

## Owner of the declaration

EPD owner Contact person: Phone: e-mail: Address: Beer Sten AS Monica Midtun Sander +47 415 52 474 monica@beersten.no Habornveien 56 1630 Gamle Fredrikstad

## Manufacturer

Raw material maunfacturer: Lundhs AS Adress: Kanalgata 59, 3263 Larvik Telephone: +47 90776451 Email: rolf.nilsen@lundhs.no

Three manufactures was decleared, here named as; Portugal 1 Portugal 2 Portugal 3 Can be provided upon request.

#### Place of production:

Norway (extraction): Krukåsen, Larvik, Norge Portugal (manufacturing)

### Management system:

Organisation no:

952 440 330

# Issue date

19.12.2022

Valid to 19.12.2027

13.12.202

# Year of study:

2021

# Comparability:

EPD of construction products may not be comparable if they do not comply with EN15804 and are seen in a building context. EPDs from other programmes than EPD-Norway may not be comparable.

# The EPD has been worked out by:

Simon A. Saxegård

Simon t. Sexigard

**NORSUS** 

Approved Håkon Hauan Managing Director of EPD-Norway

# Product

# Product description:

BeerEcoSten® Europe is a product group of stone products with different colors of natural stone. The stones are already declared from block cutting to harbour (A1-A4) which in this EPD is used as A1 and part of A2 inputs to the A1-A3 aggregation. The product group includes paving, wallstones, elements and curbs in an infinite variety of sizes. During installation it is only curb stones that requires adhesive concrete. A specific installation scenario (A5) is described for curb stones because these require additional B30 concrete.

#### Technical data:

Density of product: 2.6 t/m<sup>3</sup>

Product specifications are tested in accordance to standards: NS-EN 1926 (Compressive strength). NS-EN 12372 (Bending tensile strength). NS-EN 13755 (Water absorption).

## Product specification

Declared stone types	Wa	ater	Bending te	nsile	Compr	essive	Mineral composition
	absor	rption	strength		strer	nght	
BEER & LUNDHS Breeze™	0,03	%	14,6	Мра	264	Мра	Feldspar, nepheline, pyroxene, olivine, amphibole, opagues, apatite, biotite
BEER & LUNDHS Earth™	0,09	%	10,7	Мра	155	Мра	Plagioclase feldspar, pyroxene, opagues, chlorite
BEER & LUNDHS Night™	0,16	%	12,5	Мра	174,8	Мра	Feldspar, pyroxene, olivine, amphibole, opagues, apatite, biotite
BEER & LUNDHS Sea™	0,14	%	11,4	Мра	175,8	Мра	Feldspar, nepheline, pyroxene, olivine, amphiboles, opagues, apatite, biotite
BEER & LUNDHS Sky™	0,03	%	14,9	Мра	251,8	Мра	Feldspar, pyroxene, nepheline, amphibole, opaques, biotite, olivine, apatite

# Use and application:

- Elements and wallstones
- Curb stone
- Pavers
- Setts and cubes

Steps

All products are licensed for road use according to strength and property parameters. All products are intended for outdoor use.

#### Average data:

This EPD declares natural stone products, from five types of materials, in various shapes, sizes and surfaces. The manufacturing data collected represent an average of all variations. A test was performed to investigate variations in the amount of saw dust from variations in saw blade thicknesses for cutting. It was found less than 10% variations in amounts of saw dust for the smallest stones cut (10x10x10) across the range of saw blade thicknesses.

Similarly, flaming contributed with less than 10% variation for all stone sizes. Data were normalised per tonne stone product sold from manufacturer. Cut wastages, flaming, administrative consumables, and waste management are averaged accordingly.

# LCA: Calculation rules

#### **Functional unit**

1 tonne of BeerEcoSten® Europe installed in roads/pavements/parking lots/city squares/driveways/gardens/parks etc.

#### System boundary:

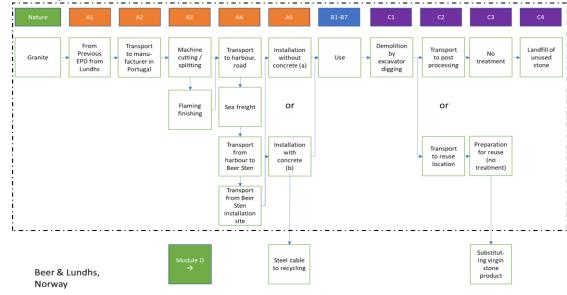
Market: Norway

>60 years.

Reference service life:

The system boundary includes the whole life cycle of BeerEcoSten® Europe natural stone products from Portugal, installed, used, and handled after end-of-useful-life in Norway.

# Figure 1: System boundary



# Data quality:

Data quality: Good quality. Data based on manufacturer and Beer Sten AS. Transport based on information from distribution actors.

Database data based on Ecoinvent 3.8, where no data are more than 10 years old. LCA software: SimaPro 9.4.0.2

Year of average data from manufacturer: 2019, 2020 from raw material provider.

#### Cut-off criteria:

All major raw materials and all the essential energy flows are included. The production processes for raw materials and energy flows that are included with very small amounts (<1%) are not included. This cut-off rule does not apply for hazardous materials and substances.

#### Allocation:

The allocation is made in accordance with the provisions of ISO 14025 and the definitions in EN 15804+A1 and NPCR 018 Part B. The manufactured natural stones make up 100% of the revenue for two of the three factories in Portugal. For Portugal 2 the revenue of the co-product stone flour was 1.2%. Mass allocation was used between the three factories according to the weighted production: 16.2% Portugal 1, 80.5% Portugal 2, and 3.3% Portugal 3. The net allocation between the co-product stone flour (from Portugal 2) and the total amount of natural stones provided from Portugal will thus be far less than 1% and is accordingly negligible. However, we here chose to include an economic allocation for the Portugal 2 inventories with 98.8% of the activity to the declared functional unit as the data were readily available.

Value

2

0,0007

Unit min/t

m³/t

# LCA: Scenarios and additional technical information

The following information describes the scenarios in the different modules of the EPD.

#### Transport from production place to assembly/user (A4)

Туре	Capacity utilisation (incl. return) %	Type of vehicle	Distance km	Fuel/Energy	Value (l/t)	
	Capacity dillisation (incl. return) 70					
Truck	55 %	>32 EURO 4	45	0,0221 l/tkm	1,0	
Boat	60 %	10802 DWT container ship	1342	0,0040 l/tkm	5,4	
Boat	60 %	13000 DWT container ship	1342	0,0054 l/tkm	7,3	
Truck	55 %	>32 EURO 6 B7 fuel	90	0,0221 l/tkm	2,0	

Stones are transported from the factories in Portugal to Lexioes harbour (45 km) before being shipped to Fredrikstad with a transhipment in Rotterdam. Sea vessel sizes have been adjusted according to information from EPD owner. Fuel consumption is based on Smith et al. (2014).

### Assembly (A4) Intermediate storage

	Unit	value	Í .
Beer Sten AS' sales and storage operation	t	1	
Activities at Beer Sten AS are included as storage ac	itivitv dı	ring the tra	nsr

Activities at Beer Sten AS are included as storage activity during the transport phase A4. Impacts associated with the storage are yearly activities and direct emissions divided on the annual sales of all natural stones.

### Assembly (A5)

	Unit	Value	
Excavator in operation	min/t	2	Excavator in operation
·			Concrete B30 (NEPD-2327

Value

11.2

### Use phase (B1-B7)

No activity necessary to achieve the function of the declared unit. Natural stones are products which need no maintenance, washing or other activities to fullfill their intended use through the entire use time.

### End of Life (C1, C3, C4)

Natural stone products can be reused. No national statistics on the life cycle scenario of natural stones are available, so a conservative approach was selected in accordance with NPCR 018. The end-of-life treatments typical for natural stone products are either direct reuse (80%), i.e., reuse as raw material to new stone produce, or reuse as raw material to gravel/sand production (10%) or as inert landfill (10%).

# C1 Demolition

	Unit	Value
Excavator in operation	min/t	10

The demolition phase is mainly performed by hand, but it is likely some other machinery, like an excavator aiding the process.

# Transport to waste processing (C2)

Туре	Capacity utilisation (incl. return) %	Type of vehicle		Fuel/Energy consumption	Value (l/t)
Truck	36 %	16-32t EURO 5	50	0,043287 l/tkm	2,2

#### C3 Waste treatment

	Unit	Value
Rock crushing, for landfill	t	0,1
Rock crushing, as recycling	t	0,1
Preparing reuse of rocks (no activity)	t	0,8

### Benefits and loads beyond the system boundaries (D)

	Unit	Value
Natural stone, reused at site or nearby	t	0,8
Crushed stone, recycled to road constructions etc.	t	0,1

Natural stone products can in most cases be reused directly for refurbishment or new installments. Beer Sten describes that about 10% will be landfilled/long time stored (>3 years) as inert gravel, leaving 90% to be reused either as natural stones (80%) or downcycled to gravel (10%). Crushing to gravel is included as the waste management process.

#### Additional technical information

The stones will maintain the same technical properties as described for the declared functional unit when reused or recycled.

C4 Disposal		
	Unit	Value
Inert waste, landfill	t	0,1

Assembly (A5b) Curbe stone installment with concrete

# LCA: Results

The results present the environmental and resource impacts, as well as delivered outputs, connected to the declared unit as described in EN 15804+A1. This EPD is made for each of the stone blocks manufactured in Portugal, and therefore multiple results for A1-A3 are presented.

# System boundaries (X=included, MND=module not declared, MNR=module not relevant)

P	Product sta	ige	Assembl	ly stage		Use stage End of life stage							Beyond the system boundaries			
Raw materials	Transport	Manufacturing	Transport	Assembly	esn	Maintenance	Repair	Replacement	Refurbishment	Operational energy use	Operational water use	Deconstruction demolition	Transport	Waste processing	Disposal	Reuse-Recovery- Recycling-potential
A1	A2	A3	A4	A5	B1	B2	B3	B4	B5	B6	B7	C1	C2	C3	C4	D
Х	Х	Х	Х	Х	Х	Х	Х	Х	Х	Х	Х	Х	Х	Х	Х	Х

Environmental impact - Lundhs stones transported and manufactured in Portugal											
Parameter	rameter Unit A1-A3 Earth™ A1-A3 Sky™ A1-A3 Night™ A1-A3 Sea™ A										
GWP	kg CO2 -eqv	6,0E+01	6,5E+01	7,3E+01	8,6E+01	1,0E+02					
ODP	kg CFC11-eqv	8,2E-06	8,8E-06	1,0E-05	1,3E-05	1,6E-05					
POCP	kg C2H4 -eqv	2,5E-02	2,5E-02	0,0E+00	3,0E-02	3,4E-02					
AP	kg SO2 -eqv	7,2E-01	7,2E-01	8,0E-01	9,1E-01	1,1E+00					
EP	kg PO43eqv	1,2E-01	1,2E-01	1,4E-01	1,6E-01	2,1E-01					
ADPM	kg Sb-eqv	2,8E-04	2,9E-04	2,9E-04	2,9E-04	3,1E-04					
ADPE	MJ	7.8E+02	8.6E+02	9.8E+02	1.2E+03	1.4E+03					

Environmenta	Environmental impact Lundhs stones transported to Norway including all use scenarios and module D												
Parameter	Unit	A4	A5a	A5b	B1-B7	C1	C2	C3	C4		D		
GWP	kg CO2 -eqv	3,7E+01	2,2E+00	2,2E+00	0,0E+00	1,1E+01	8,2E+00	5,9E-03	6,7E-01		-9,6E+01		
ODP	kg CFC11-eqv	6,1E-06	3,9E-07	3,9E-07	0,0E+00	2,0E-06	1,5E-06	2,9E-10	2,1E-07		-1,6E-05		
POCP	kg C2H4 -eqv	1,6E-02	3,3E-04	5,3E-04	0,0E+00	1,7E-03	1,1E-03	1,9E-06	1,5E-04		-1,7E-02		
AP	kg SO2 -eqv	4,5E-01	7,6E-03	7,7E-03	0,0E+00	3,8E-02	2,6E-02	2,1E-05	4,9E-03		-6,6E-01		
EP	kg PO43eqv	6,7E-02	1,7E-03	1,7E-03	0,0E+00	8,4E-03	5,8E-03	9,8E-06	1,1E-03		-1,8E-01		
ADPM	kg Sb-eqv	1,1E-04	2,5E-06	2,5E-06	0,0E+00	1,2E-05	2,9E-05	1,2E-07	9,8E-07		-3,6E-04		
ADPE	MJ	5,3E+02	3,3E+01	3,3E+01	0,0E+00	1,6E+02	1,3E+02	5,6E-02	1,8E+01		-1,3E+03		

GWP Global warming potential; ODP Depletion potential of the stratospheric ozone layer; POCP Formation potential of tropospheric photochemical oxidants; AP Acidification potential of land and water; EP Eutrophication potential; ADPM Abiotic depletion potential for non fossil resources; ADPE Abiotic depletion potential for fossil resources

Resource use	e - Lundhs stones tr	ansported and mar	nufactured in Pol	rtugal		
Parameter	Unit	A1-A3 Earth™	A1-A3 Sky™	A1-A3 Night™	A1-A3 Sea™	A1-A3 Breeze™
RPEE	MJ	1,29E+02	1,42E+02	1,69E+02	1,42E+02	2,36E+02
RPEM	MJ	0,00E+00	0,00E+00	0,00E+00	0,00E+00	0,00E+00
TPE	MJ	1,29E+02	1,42E+02	1,69E+02	1,42E+02	2,36E+02
NRPE	MJ	7,96E+02	8,72E+02	9,93E+02	1,18E+03	1,42E+03
NRPM	MJ	0,00E+00	0,00E+00	0,00E+00	0,00E+00	0,00E+00
TRPE	MJ	7,96E+02	8,72E+02	9,93E+02	1,18E+03	1,42E+03
SM	kg	0,00E+00	0,00E+00	0,00E+00	0,00E+00	0,00E+00
RSF	kg	1,15E-03	3,26E-03	7,90E-03	4,65E-03	1,90E-02
NRSF	kg	0,00E+00	0,00E+00	0,00E+00	0,00E+00	0,00E+00
W	kg	7,96E+02	8,72E+02	9,93E+02	1,18E+03	1,42E+03

Resource use	e - Lundhs stones tran	sported to	Norway ii	ncluding a	ll use sce	narios and	I module D			
Parameter	Unit	A4	A5a	A5b	B1-B7	C1	C2	C3	C4	D
RPEE	MJ	1,42E+01	2,63E-01	2,63E-01	0,00E+00	1,31E+00	1,78E+00	5,56E-01	3,85E-01	-1,35E+03
RPEM	MJ	0,00E+00	0,00E+00	0,00E+00	0,00E+00	0,00E+00	0,00E+00	0,00E+00	0,00E+00	0,00E+00
TPE	MJ	1,42E+01	2,63E-01	2,63E-01	0,00E+00	1,31E+00	1,78E+00	5,56E-01	3,85E-01	-1,35E+03
NRPE	MJ	5,15E+02	3,15E+01	3,15E+01	0,00E+00	1,58E+02	1,26E+02	9,01E-02	1,72E+01	-2,59E+03
NRPM	MJ	0,00E+00	0,00E+00	0,00E+00	0,00E+00	0,00E+00	0,00E+00	0,00E+00	0,00E+00	0,00E+00
TRPE	MJ	5,15E+02	3,15E+01	3,15E+01	0,00E+00	1,58E+02	1,26E+02	9,01E-02	1,72E+01	-2,59E+03
SM	kg	0,00E+00	0,00E+00	1,18E-02	0,00E+00	0,00E+00	0,00E+00	0,00E+00	0,00E+00	0,00E+00
RSF	kg	0,00E+00	0,00E+00	0,00E+00	0,00E+00	0,00E+00	0,00E+00	0,00E+00	0,00E+00	-1,16E-04
NRSF	kg	0,00E+00	0,00E+00	4,26E-02	0,00E+00	0,00E+00	0,00E+00	0,00E+00	0,00E+00	0,00E+00
W	kg	5,15E+02	3,15E+01	3,15E+01	0,00E+00	1,58E+02	1,26E+02	9,01E-02	1,72E+01	-2,59E+03

RPEE Renewable primary energy resources used as energy carrier; RPEM Renewable primary energy resources used as raw materials; TPE Total use of renewable primary energy resources; NRPE Non renewable primary energy resources used as materials; TRPE Total use of non renewable primary energy resources; SM Use of secondary materials; RSF Use of renewable secondary fuels; NRSF Use of non renewable primary energy resources; SM Use of secondary materials; RSF Use of renewable secondary fuels; NRSF Use of non renewable secondary fuels; NRSF Use of non renewable primary energy resources.

End of life Monte	Lundhs stones transp	arted and manu	factured in Dertugal
$E \cap O \cap O \cap O = VV A S = -$	LUDODS SIODES ITADSO	oneo ano manu	lacified in Political

Parameter	Unit	A1-A3 Earth™	A1-A3 Sky™	A1-A3 Night™	A1-A3 Sea™	A1-A3 Breeze™
HW	kg	1,15E-03	3,26E-03	7,90E-03	4,65E-03	1,90E-02
NHW	kg	0,00E+00	0,00E+00	0,00E+00	0,00E+00	0,00E+00
RW	kg	7,96E+02	8,72E+02	9,93E+02	1,18E+03	1,42E+03

End of life - W	Vaste - Lundhs stones	transport	ed to Norv	vay includ	ing all use	e scenario	s and modu	ile D				
Parameter	Unit	A4	A5a	A5b	B1-B7	C1	C2	C3	C4	ĺ	D	
HW	kg	8,73E-04	8,60E-05	8,60E-05	0,00E+00	4,30E-04	3,28E-04	2,52E-07	2,47E-05	ĺ	-3,33E-03	
NHW	kg	2,86E+01	4,60E-01	4,60E-01	0,00E+00	2,30E+00	7,27E+00	8,16E-03	2,00E+02	ĺ	-1,79E+01	
RW	kg	3,39E-03	2,14E-04	2,14E-04	0,00E+00	1,07E-03	8,50E-04	6,59E-07	1,17E-04	ĺ	-2,76E-02	

HW Hazardous waste disposed; NHW Non hazardous waste disposed; RW Radioactive waste disposed

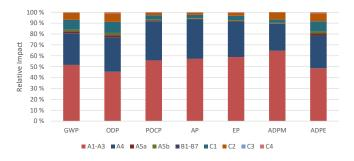
End of life - 0	Dutput flow - Lundhs s	tones transported	d and manufactu	red in Portugal		
Parameter	Unit	A1-A3 Earth™	A1-A3 Sky™	A1-A3 Night™	A1-A3 Sea™	A1-A3 Breeze™
RPEE	MJ	0,00E+00	0,00E+00	0,00E+00	0,00E+00	0,00E+00
RPEM	MJ	6,97E-03	6,97E-03	6,97E-03	6,97E-03	7,00E-03
TPE	MJ	2,21E-02	2,21E-02	2,21E-02	2,21E-02	2,21E-02
NRPE	MJ	1,73E-02	1,73E-02	1,73E-02	1,73E-02	1,74E-02
NRPM	MJ	3,59E-02	3,59E-02	3,59E-02	3,59E-02	3,59E-02

End of life - O	utput flow - Lundhs st	ones trans	sported to	Norway in	ncluding a	ll use scer	narios and i	module D		
Parameter	Unit	A4	A5a	A5b	B1-B7	C1	C2	C3	C4	D
CR	kg	0,00E+00	0,00E+00	0,00E+00	0,00E+00	0,00E+00	0,00E+00	8,00E-01	0,00E+00	0,00E+00
MR	kg	0,00E+00	1,40E-06	1,40E-06	0,00E+00	0,00E+00	0,00E+00	1,00E-01	0,00E+00	0,00E+00
MER	kg	8,68E-01	0,00E+00	0,00E+00	0,00E+00	0,00E+00	0,00E+00	0,00E+00	0,00E+00	0,00E+00
EEE	MJ	1,21E+00	0,00E+00	0,00E+00	0,00E+00	0,00E+00	0,00E+00	0,00E+00	0,00E+00	0,00E+00
ETE	MJ	2,47E+00	0,00E+00	0,00E+00	0,00E+00	0,00E+00	0,00E+00	0,00E+00	0,00E+00	0,00E+00

CR Components for reuse; MR Materials for recycling; MER Materials for energy recovery; EEE Exported electric energy; ETE Exported thermal energy

Reading example: 9,0 E-03 = 9,0\*10-3 = 0,009

Figure 2: Contribution assessment Breeze™



The figure above shows the contribution to environmental impacts from life cycle stages A1-C4 for Beer & Lundhs Breeze ™, which has the higest A1-A3 GWP results. The impact distribution shows that the production stage A1-A3 is the main cause of potential environmental impact for BeerEcoSten® Europe. The second largest impact contribution stems from A4.

### **Additional Norwegian requirements**

Greenhous gas emission from the use of electricity in the manufacturing phase

National production mix from import, medium voltage (production of transmission lines, in addition to direct emissions and losses in grid) of applied electricity for the manufacturing prosess(A3).

Data source	Amount	Unit
Ecoinvent v3.8 Electricity, medium voltage {PT}  market for   Cut-off, U	394	g CO2-eqv/kWh

### **Dangerous substances**

- The product contains no substances given by the REACH Candidate list or the Norwegian priority list
- The product contains substances given by the REACH Candidate list or the Norwegian priority list that are less than 0,1 % by weight.

The product contain dangerous substances, more then 0,1% by weight, given by the REACH Candidate List or the Norwegian Priority list, see table.

The product contains no substances given by the REACH Candidate list or the Norwegian priority list. The product is classified as hazardous waste (Avfallsforskiften, Annex III), see table.

Name	CAS no.	Amount

## Indoor environment

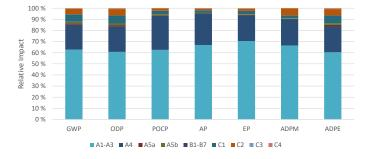
The product meets the requirements for low emissions.

No tests have been carried out on the product concerning indoor climate because the usage is intended for outdoor applications and installation.

#### Carbon footprint

Calculations connected to climate change and global warming potential (GWP) include greenhouse gas emissions from fossil sources and land use change connected to the extraction of natural stones, but does not include calculations of biogenic emissions of CO<sub>2</sub>.

Figure 3: Contribution assessment Earth™



The figure above shows the impact contribution of A1-C4 for Earth<sup>™</sup>, which has the least A1-A3 impacts of the assessed Lundhs originated natural stone products manufactured in Portugal. The two diagrams can be assumed to indicate typical impact distributions.

Bibliography	
ISO 14025:2010	Environmental labels and declarations - Type III environmental declarations - Principles and procedures
ISO 14044:2006	Environmental management - Life cycle assessment - Requirements and guidelines
Ecoinvent v.3.8	Swiss Centre of Life Cycle Inventories. www.ecoinvent.ch
EN 15804:2012+A1:2013 v.1.0	Sustainability of construction works - Environmental product declaration - Core rules for the product category of construction products (24.11.2013).
ISO 21930:2007	Sustainability in building construction - Environmental declaration of building products
NEPD-2327-1071-NO	NEPD-2327-1071-NO, 1002 B30 M60 22mm
NEPD-2556-1293-NO	Naturstein av larvikitt, uttak av LUNDHS Blue
NEPD-2557-1297-NO	Naturstein av larvikitt, uttak av LUNDHS Ocean
NEPD-2558-1291-NO	Naturstein av larvikitt/anortositt, uttak av LUNDHS Antique
NEPD-2559-1290-NO	Naturstein av larvikitt, uttak av LUNDHS Marina
NEPD-2560-1289-NO	Naturstein av larvikitt, uttak av LUNDHS Emerald
NEPD-2561-1288-NO	Naturstein av larvikitt, uttak av LUNDHS Royal
NPCR Part A v.1.0	Part A for Construction products and services (07.04.2017).
NS-EN 1926:2006	Natural stone test methods Determination of uniaxial compressive strength
NS-EN 12372	Natural stone test methods - Determination of flexural strength under concentrated load
NS-EN 13755	Natural stone test methods - Determination of water absorption at atmospheric pressure
NPCR 018 v.1.0	Part B for Crushed Stones and Stone Products (20.05.2020)
Smith et al. 2014	Third IMO GHG Study 2014; International Maritime Organization (IMO ) London, UK, April 2015; Smith, T. W. P.; Jalkanen, J. P.; Anderson, B. A.; Corbett, J. J.; Faber, J.; Hanayama,
Saxegård 2021	Saxegård, S. A. (2021) EPD BeerEcoSten® LCA report. OR 31.21

	Program operator and publisher	Phone:	+47 23 08 80 00
🕑 epd-norway	The Norwegian EPD Foundation		
	Post Box 5250 Majorstuen, 0303 Oslo	e-mail:	post@epd-norge.no
Global Program Operator	Norway	web	www.epd-norge.no
BEER STEN AS	Owner of the declaration	Phone:	+47 41 55 24 74
Erabl * 1879	Beer Sten AS		
		e-mail:	monica@beersten.no
Et trygt valg		web	www.beersten.no
	Author of the Life Cycle Assessment	Phone:	+47 482 57 831
NORSUS	Simon A. Saxegård		
N~NJUJ		e-mail:	Simon@norsus.no
		web	www.norsus.no