


Environmental Product Declaration

In accordance with 14025 and EN15804 +A2

Hydro CIRCAL 75R, Aluminium Extrusion Ingot





The Norwegian **EPD Foundation**

Owner of the declaration:

Hydro Aluminium AS Drammensveien 264, N-0283 Oslo www.hydro.com

Product name:

Hydro Aluminium Extrusion Ingot CIRCAL 75

Declared unit:

1 kg Aluminium extrusion ingot from the Azuqueca, Clervaux, and Wrexham aluminium recycling plants.

Product category /PCR:

NPCR 013, "Version 3.0 Part B for steel and aluminium construction products" and NPCR Part A: Construction Products and Services Version 2.0

Program holder and publisher: The Norwegian EPD foundation

Declaration number: NEPD-5009-4263-EN

Registration Number: NEPD-5009-4263-EN

Issue date: 19.09.2023 Valid to: 19.09.2028



General information

Product:

Hydro Aluminium CIRCAL 75R Extrusion Ingot

Program Operator:

The Norwegian EPD Foundation

Post Box 5250 Majorstuen, 0303 Oslo, Norway

Phone: +47 23 08 80 00 e-mail: <u>post@epd-norge.no</u>

Declaration Number:

NEPD-5009-4263-EN

This declaration is based on Product Category Rules:

CEN Standard EN 15804 serves as core PCR NPCR 013, "Version 3.0 Part B for steel and aluminium construction products" 2021 NPCR Part A: Construction Products and Services Version 2.0:2021

Statements:

The owner of the declaration shall be liable for the underlying information and evidence. EPD Norway shall not be liable with respect to manufacturer, life cycle assessment data and evidences.

Declared unit:

1 kg CIRCAL Aluminium extrusion ingot from the Azuqueca, Clervaux, and Wrexham aluminium recycling plants.

Declared unit with option:

Includes modules: A1-A4, C1-C4, and D

Verification:

Independent verification of the declaration and data, according to ISO14025:2010

internal external Sign external

Life Cycle Assessment Consulting
Independent verifier approved by EPD Norway

Owner of the declaration:

Hydro Aluminium As

Contact person: Stig Tjøtta Phone: +47 908 88 767

e-mail: stig.tjotta@hydro.com

Manufacturer:

Hydro Aluminium As

Drammensveien 264, N-0283 Oslo Phone: +47 22538100

e-mail: greener.aluminium@hydro.com

Place of production:

Hydro Clervaux- Luxembourg; Hydro Azuqueca-

Spain; Hydro Wrexham- Wales

Management system:

ISO 14001, ISO 9001, ISO 50001, 45001

Organisation no:

917537534

Issue date:

19.09.2023

Valid to:

19.09.2028

Year of study:

[xxxx]

Comparability:

EPDs from other programmes than [Name of Program operator] may not be comparable.

This average EPD has been worked out by:

Valentina Pauna, Andreas Brekke, and Maciej Biedacha, all from NORSUS AS

Approved

Manager of EPD Norway



Product/Process

Hydro Aluminium Extrusion Ingot from Hydro Aluminium Metal

Norsk Hydro ASA is the mother company of Hydro Energy and Hydro Aluminium AS. The latter is divided into Hydro Bauxite and Alumina, Hydro Aluminium Metal, and Hydro Extrusions. Hydro Aluminium Metal is a leading supplier of cast house products from a global network of cast houses supplied in the form of extrusion ingots, sheet ingots, foundry alloys, forging ingots and wire rods with a total volume of around 3 million metric tons per year.

The production sites for products of primary aluminium are:

- Sunndalsøra, Norway: Extrusion Ingots, Foundry Alloys
- Karmøy, Norway: Extrusion Ingots, Wire Rod
- Husnes, Norway: Extrusion Ingots, Forging Ingots
- Årdal, Norway: Sheet Ingots, Foundry Alloys
- Høyanger, Norway: Sheet Ingots
- Slovalco, Slovakia: Extrusion Ingots, Foundry Alloys
- Qatalum, Qatar: Extrusion Ingots, Foundry Alloys
- Albras, Brasil: Foundry Alloys, Standard Ingots

The production sites for products of recycled aluminium are:

- Rackwitz, Germany: Extrusion Ingots, Forging Ingots (from 2023)
- Clervaux, Luxembourg: Extrusion Ingots
- Luce, France: Extrusion Ingots
- Wrexham, UK: Extrusion Ingots
- Azuqueca, Spain: Extrusion Ingots
- Commerce, TX USA: Extrusion Ingots
- Henderson, KY USA: Extrusion Ingots
- Cassopolis, MI USA: Extrusion Ingots (from 2023)

Hydro CIRCAL 75R

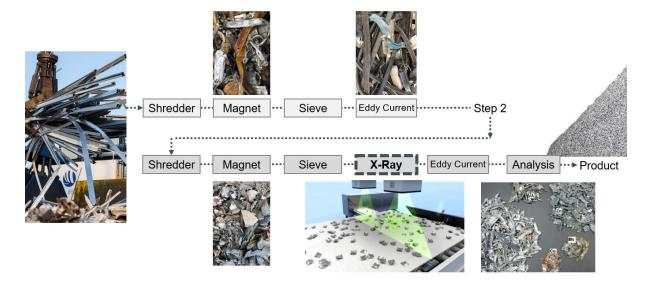
Hydro CIRCAL 75R is Extrusion Ingots tailormade for the circular economy with a guaranteed minimum content of Post- Consumer Scrap of 75% (also denoted End of Life Scrap).

Average raw material used are:

- Post-Consumer Scrap: 81%
- Primary Ingot: 11%
- Process Scrap (also denoted pre-consumer scrap): 8%
- Alloying Materials: 0.1%

Most of the Post-Consumer scrap used are shredded and sorted to remove all foreign materials to ensure a close to 100% aluminium fraction:





The shredded scrap is further treated in the cast house through an innovative and energy efficient process in which the scrap goes through a de-lacquering process. Here, the organic content is removed through pyrolysis in which a hot gas at 500 degrees burns off the paint. The resulting hot gas then rich in hydrocarbons are blown into a specially designed combustion chamber in the melting furnace. This way of utilizing the energy embedded in the paint reduce the total energy consumption in the melting process with around 25%.

Video link: https://www.hydro.com/en-US/aluminum/products/low-carbon-aluminum/hydro-CIRCAL/

To ensure traceability of the post-consumer scrap used to produce Hydro CIRCAL 75R procedures are developed including certification of suppliers, intake control and segregation of the scrap through production. This is documented batch by batch through the production system. The procedures, documentation and processes are verified annually by third party certification body DNV.

The total production of Hydro CIRCAL 75R was 55,000 metric tons in 2022 in the following cast houses certified for CIRCAL production:

- Clervaux, Luxembourg
- Azuqueca, Spain
- Wrexham, UK
- Commerce, TX USA
- Cassopolis, MI USA (from 2023)

48,000 metric tons were produced in the three European plants Clervaux, Azuqueca, and Wrexham covered by this EPD.

Read more about Hydro CIRCAL 75R:

https://www.hydro.com/en/aluminium/products/low-carbon-and-recycled-aluminium/recycled-aluminium/hydro-CIRCAL/

Aluminium production starts with the mining of bauxite at specific locations around the Equator with Australia, Guinea, China, and Brazil as the four main producers. Alumina (also called aluminium oxide) is refined and after several processes alumina emerges as a fine white powder. Alumina is further smelted using the Hall-Héroult electrolytic process, an electrolysis



process driven by electrical current. Finally, the aluminium goes to a cast house process, being casted into semi-finished products. During this process, various sources and amounts of cold metals (primary aluminium from other producers) and alloys such as silicon, magnesium or manganese are added, depending on the final desired functions of the aluminium product.

In an aluminium recycling plant, extrusion ingots are made from smelting a mix of end-of-life scrap (post-consumer scrap), process scrap (pre-consumer scrap), and primary aluminium and forming this is cylindrical shapes.

Extrusion ingots are transported to an extrusion plant. In the extrusions process the aluminium is shaped by heating it and forcing it with a hydraulic ram through a hole in a die. Extruded material emerges as a long piece with the same profile as the die opening. The largest quantity of extruded profiles is used by the construction sector.

Recycling requires only 5% of the energy required for production of primary metal (Hydro, 2023). Hence, the direct emissions from plants recycling aluminium are small in comparison to the production of primary aluminium. The emissions connected to a recycling unit are therefore mainly determined by the indirect emissions, in other words from the production and transportation of raw materials used.

The contribution from different factors to impacts on climate change (GWP-Total in kg CO₂/kg Al) for CIRCAL 75R is shown in Fig. 1.

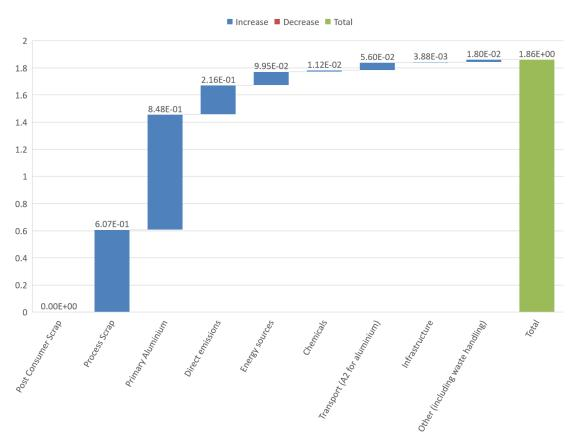


Fig. 1 A waterflow diagram showing the contributions to climate change (GWP-Total in kg CO_2/kg Al) for CIRCAL 75R for modules A1-A3.



The reason why post-consumer scrap has no contribution is that this is considered a waste product with zero impact. Only transport impacts are included for this material flow, and this is included in the bar called 'Transport (A2 for aluminium)'.

Product specification:

Cast aluminium products contain alloying materials and these are designated different numbers depending on what materials they contain which also give specific product characteristics. Most of the Extrusion Ingots produced belong to the 6000 alloy family from all major alloy groups with compositions shown in table 1. All products are produced according to EN 486:2009.

https://www.hydro.com/en/aluminium/products/casthouse-products/extrusion-ingots/

Table 1 Comparing scrap chemistry with standard alloy group. Scrap chemistry averages from 9 months production in 2017. The only limitation being a minimum level of selected elements

Alloy	Mg	Mn	Fe	Si	Cu	Zn	Cr	Ti	Other	Al
6005A	0.4-0.7	≤0.50	≤0.35	0.5-0.9	≤0.30	≤0.20	≤0.30	≤0.10	≤0.05	Rest
6060	0.35-0.6	≤0.10	0.10-0.30	0.3-0.6	≤0.10	≤0.15	≤0.05	≤0.10	≤0.05	Rest
6061	0.8-1.2	≤0.15	≤0.7	0.4-0.8	0.15-0.40	≤0.25	0.04-0.35	≤0.15	≤0.05	Rest
6063	0.45-0.9	≤0.10	≤0.35	0.2-0.40	≤0.10	≤0.10	≤0.10	≤0.10	≤0.05	Rest
6082	0.6-1.2	0.4-1.0	≤0.50	0.7-1.3	≤0.10	≤0.20	≤0.25	≤0.10	≤0.05	Rest
6106	0.4-0.8	0.05-0.2	≤0.35	0.3-0.6	≤0.25	≤0.15	≤0.20	≤0.10	≤0.05	Rest

This EPD covers all the alloys described in the table, where the differences in environmental impacts between the variou alloys are negligible (<1%) in the final products because of small variations in the amounts of alloying elements between the different groups.

Technical data:

Typical technical properties for the alloys covered by this EPD are shown in table 2.

Table 2 Technical properties for the extrusion ingot aluminium alloys covered in this EPD.

Name	Typical Values 6xxx alloys	Unit
Density	2.66 - 2.71	$(Kg/m^3) * 10^3$
Melting point (Typical)	575-655	°C
Electrical conductivity (Typical) at	Equal Volume: 22-36	MS/m (0.58*%IACS)
20°C/at 68°F		
Thermal conductivity (Typical) at	130-220	W/(m*k)
25°C/at 77°F		
Average Coefficient of thermal	19.4-24.1	Per °C
expansion (Typical) 20° to 100°C/68°		
to 212°F		
Modulus of elasticity (Typical)	69-72	MPa * 103
Chemical composition	Varying alloy by alloy, most case Al > 98	% by mass

Market:

The CIRCAL 75R product covered in this EPD has all of Europe as its main market. The main portion goes to building and construction, but it is also employed in other sectors (general engineering, solar panels, the automotive industry, transport, and consumer goods).



LCA: Calculation rules

Declared unit:

1 kg of CIRCAL 75R aluminium extrusion ingot manufactured at the Azuqueca, Clervaux, and Wrexham aluminium recycling plants.

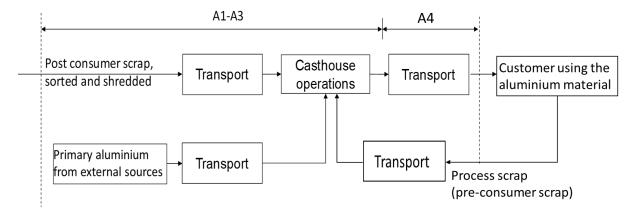
The CIRCAL product is produced in more than one location. This product is therefore made as a weighted average between the three locations Azuqueca (Spain), Clervaux (Luxembourg) and Wrexham (England). These three locations have different power input, namely the market mix in each individual country, but the mix of metal sources is more important for the environmental impacts, and we see these products as interchangeable between the countries.

Data quality:

The data quality for the foreground system is very good with specific data for the year 2021 for all inputs and outputs from the recycling plant. The data quality is good for all the main material input which is primary aluminium and pre- and post-consumer scrap from specific suppliers. Data for the background system are mainly from ecoinvent 3.8 (Wernet et al. 2016 and Ecoinvent 2022) as implemented in the software SimaPro, version 9.3 (Pré 2022). Some data for background systems have also been collected and implemented in the model as part of the project.

Allocation:

The allocation is made in accordance with the provisions of EN 15804. Infrastructure of the plant, incoming energy, water and waste production in-house is allocated equally among all products (conversion volumes, full price/direct sales, and CIRCAL 75R) through mass allocation. Allocation between aluminium hydroxide and aluminium oxide in the production of alumina for primary metal added in the process are done through economic allocation. The potential environmental impacts from production of primary aluminium are not transferred to post-consumer recycled aluminium. Only the recycling process and transportation of the material is allocated to the post-consumer scrap used for the aluminium at the aluminium recycling plants producing CIRCAL 75R. Fig. 2 shows the incoming materials to the recycling plant and the return of materials from customers.



 $Fig.\ 2\ Flow\ sheet\ for\ modules\ A1-A4\ for\ 1\ kg\ of\ aluminium\ extrusion\ ingot\ from\ aluminium\ recycling\ plant.$



At the far left of the figure, where post-consumer scrap and primary aluminium is entering the process (from module A1), there are several different suppliers of both post-consumer scrap and primary aluminium. The names of these are not disclosed here for reasons of confidentiality. At the far right, there is an arrow with process scrap going back to casthouse operations. This flow is modelled as 'closed loop' recycling, in other words it contains the embodied impacts of the initial material.

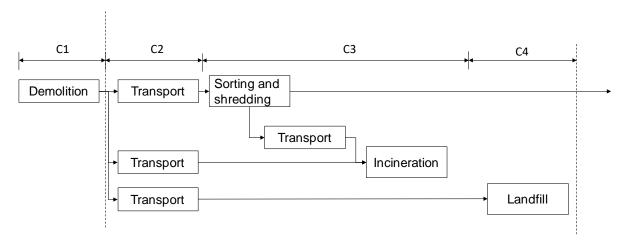


Fig. 3 Flow sheet for modules C1 - C4 for 1 of aluminium extrusion ingot after end of useful life. C1 is included but assumed negligible because the material and energy used to dismantle or demolish extruded aluminium is typically insignificant.

System boundary:

Cradle to gate with options. The following stages have been declared: A1-A4, C1-C4, and D. Further specified in the flow sheets shown in figure 2 and figure 3. Sub module A5 and all modules under B are not declared in this EPD as the extrusion ingot are used for many different applications where these sub modules will vary to the extent that making an average scenario is nonsensical.

Module D covers the potential benefits from recycling of CIRCAL 75R Aluminium Extrusion Ingot after end of useful life. Module D covers all necessary processes from C3 until the aluminium is back on the market and can be compared to the environmental performance of an average market aluminium extrusion ingot. The module is further specified in the section LCA: Scenarios and additional technical information.

Cut-off criteria:

All major raw materials and all the essential energy is included. Detailed production process for raw materials and both renewable and non-renewable energy flows that are included with very small amounts (<1%) are not included.

When applying the cut-off criteria for this EPD, mass and energy flows have been gathered for the entire production system and all processes in the foreground system including A1 to A4. Cut-off has only been applied to module C1 where it is assumed that renewable and non-renewable energy and material use is less than 1% of total use of materials, that none of these are hazardous and does not contribute to significant environmental impacts. The total exclusion of mass and energy flows is well below 5% per module and for the system in total.



LCA: Scenarios and additional technical information

The following information describe the scenarios in the different modules of the EPD.

Transport from production place to assembly/user (A4)

The transport from the production sites for CIRCAL to the average customer location in Europe, based on lorry. The average distance is approximately 200 km. Values for capacity utilisation and fuel consumption is gathered from Hydro (2022) and ecoinvent (2016, updated 2022) as shown in Table 3.

Table 3 Specification of theimportant parameters for the A4 module.

Туре	Capacity utilisation (incl. return) %	Type of vehicle	Distance KM	Fuel/Energy consumption value (l/tkm)
Truck	50	Lorry, >32 metric tons, Euro V	200	1.63E-02

End of Life (C1, C3, C4)

After end of useful life, most of the aluminium used for construction purposes is collected (approximately 96%) and recycled (approximately 97% of the collected aluminium), giving a total of 93% recycled aluminium. The aluminium is transported to a material processing site where different materials are sorted and sent to recycling. Hydro has a DNV certified process in the recycling plants and therefore closed loop recycling is assumed for pre-consumer scrap, and open loop recycling to the same facility for the post-consumer scrap. Table 4 shows the material flows at the end of life for the product.

Table 4 The material flows of the fate of the product after end of useful life.

	Unit	Value
Hazardous waste disposed	Kg	0
Collected as mixed construction waste	Kg	0.96
Reuse	Kg	0
Recycling	Kg	0.933
Energy recovery	Kg	0.027*
To landfill	Kg	0.04**

^{* 27} grams of the original 1 kilogram of aluminium is going to incineration. No loads or benefits are attributed to this flow.

Transport to waste processing (C2)

Transport back to waste processing after end-of-useful life is modelled based on real distances to Hydro facilities and data from ecoinvent (Hydro 2022 and ecoinvent 2016/2022) as shown in

Table 5.

^{**} There will be a small portion of extruded aluminium ending as aggregate at the construction site. This is included under "To landfill" where no loads or benefits are included.



Table 5 Important parameters for the specification of module C2 for the product.

Туре	Capacity utilisation (incl. return) %	Type of vehicle	Distance KM	Fuel/Energy consumption value (l/tkm)
Truck	50	Lorry, >32 metric tons, Euro V	269	2.42E-02

Aluminium from the shredder to waste handling site is assumed to be transported in an older medium-sized lorry with smaller capacity utilization than in the production system.

Benefits and loads beyond the system boundaries (D)

Aluminium collected and recycled is assumed to replace a virgin aluminium product representing the European average primary aluminium used for extrusion ingot. The flow of material being sent to recycling and the actual amount of primary aluminium being substituted is shown in Table 6.

Table 6 The flow of material that replaces primary material in other life cycles.

	Unit	Value
Aluminium extrusion ingot to material recycling	g	190
Aluminium extrusion ingot recycled and substituting primary aluminium	g	123

The initial content of secondary material is not included in the calculations for module D, therefore only 190 grams of material is used in the calculations as sent to recycling. As described under "End of life" in Table 4, there is a loss in the handling of scrap metal after the end-of-waste state which means that 123 grams of primary aluminium is substituted. The entire loss is being calculated as primary material. This is a conservative assumption.

LCA: Results

All results are calculated with the use of SimaPro v.9.4 (2022) and impact methods according to ISO 15804+A2:2019.

System boundaries (X=included, MND= module not declared, MNR=module not relevant)

	duct st			mbly ige			U	se stag	ge			Eı	nd of li	ife staş	ge	Benefits & loads beyond system boundary
Raw materials	Transport	Manufacturing	Transport	Assembly	Use	Maintenance	Repair	Replacement	Refurbishment	Operational energy use	Operational water use	De-construction demolition	Transport	Waste processing	Disposal	Reuse-Recovery-Recycling- potential
A1	A2	A3	A4	A5	B1	B2	В3	B4	В5	В6	В7	C1	C2	C3	C4	D
X	X	X	X	MNR	MNR	MNR	MNR	MNR	MNR	MNR	MNR	X	Х	X	X	Х



Core environmental impact indicators

	OTTITION ON THE	P					
Indicator	Unit	A1-A3	A4	C1*	C2	C3	C4
GWP-total	kg CO2 eq.	1.86E+00	1.74E-02	0	2.54E-02	2.50E-01	6.14E-04
GWP-fossil	kg CO2 eq.	1.80E+00	1.74E-02	0	2.54E-02	2.46E-01	5.24E-04
GWP- biogenic	kg CO2 eq.	1.34E-02	1.85E-05	0	2.70E-05	3.30E-03	9.04E-05
GWP- LULUC	kg CO2 eq.	4.42E-02	6.53E-06	0	9.54E-06	1.15E-04	1.69E-07
ODP	kg CFC11 eq.	1.90E-07	4.34E-09	0	6.33E-09	9.71E-09	1.49E-10
AP	mol H⁺ eq.	1.18E-02	5.54E-05	0	8.08E-05	8.10E-04	4.24E-06
EP- freshwater	kg P eq.	5.43E-05	1.24E-07	0	1.81E-07	9.05E-06	6.00E-09
EP-marine	kg N eq.	1.55E-03	1.22E-05	0	1.78E-05	8.98E-05	1.58E-06
EP- terrestrial	mol N eq.	1.74E-02	1.36E-04	0	1.97E-04	1.12E-03	1.78E-05
POCP	kg NMVOC eq.	5.99E-03	5.34E-05	0	7.78E-05	3.21E-04	5.04E-06
ADP-M&M	kg Sb eq.	3.40E-06	4.16E-08	0	6.12E-08	7.46E-06	2.81E-09
ADP-fossil	MJ	2.38E+01	2.83E-01	0	4.13E-01	1.45E+00	1.23E-02
WDP	m³	4.39E-01	9.74E-04	0	1.42E-03	1.47E-02	6.63E-05

GWP-total: Global Warming Potential; GWP-fossil: Global Warming Potential fossil fuels; GWP-biogenic: Global Warming Potential biogenic; GWP-LULUC: Global Warming Potential land use and land use change; ODP: Depletion potential of the stratospheric ozone layer; AP: Acidification potential, Accumulated Exceedance; EP-freshwater: Eutrophication potential, fraction of nutrients reaching freshwater end compartment; See "additional Norwegian requirements" for indicator given as PO4 eq. EP-marine: Eutrophication potential, fraction of nutrients reaching freshwater end compartment; EP-terrestrial: Eutrophication potential, Accumulated Exceedance; POCP: Formation potential of tropospheric ozone; ADP-M&M: Abiotic depletion potential for non-fossil resources (minerals and metals); ADP-fossil: Abiotic depletion potential for fossil resources; WDP: Water deprivation potential, deprivation weighted water consumption

Additional environmental impact indicators

Indicator	Unit	A1-A3	A4	C1*	C2	C3	C4
PM	Disease incidence	1.38E-07	2.02E-09	0	2.93E-09	1.40E-08	8.67E-11
IRP	kBq U235 eq.	1.06E-01	1.23E-03	0	1.79E-03	3.42E-03	8.33E-05
ETP-fw	CTUe	3.67E+01	2.21E-01	0	3.23E-01	5.88E+00	2.48E+01
НТР-с	CTUh	4.11E-09	6.03E-12	0	8.82E-12	1.56E-10	1.15E-12
HTP-nc	CTUh	6.21E-08	2.33E-10	0	3.39E-10	6.75E-09	2.11E-11
SQP	Dimensionless	2.77E+00	3.24E-01	0	4.70E-01	1.43E+00	2.57E-02

D
-8.55E-08
-1.45E-01
-1.87E+01
-2.67E-09
-3.31E-08
-1.26E+00

 $^{^*}$ C1 is assumed negligible, and the value is therefore set equal to zero. To show the uncertainty for this assumption, no decimals are used.



PM: Particulate matter emissions; **IRP:** Ionising radiation, human health; **ETP-fw:** Ecotoxicity (freshwater); **ETP-c:** Human toxicity, cancer effects; **HTP-nc:** Human toxicity, non-cancer effects; **SQP:** Land use related impacts / soil quality

*C1 is assumed negligible, and the value is therefore set equal to zero. To show the uncertainty for this assumption, no decimals are used.

Classification of disclaimers to the declaration of core and additional environmental impact indicators

ILCD classification	Indicator	Disclaimer
	Global warming potential (GWP)	None
ILCD type / level 1	Depletion potential of the stratospheric ozone layer (ODP)	None
	Potential incidence of disease due to PM emissions (PM)	None
	Acidification potential, Accumulated Exceedance (AP)	None
	Eutrophication potential, Fraction of nutrients reaching marine end compartment (EP-marine)	None
ILCD type / level 2	Eutrophication potential, Accumulated Exceedance (EP-terrestrial)	None
	Formation potential of tropospheric ozone (POCP)	None
	Potential Human exposure efficiency relative to U235 (IRP)	1
	Abiotic depletion potential for non-fossil resources (ADP-minerals&metals)	2
	Abiotic depletion potential for fossil resources (ADP-fossil)	2
	Water (user) deprivation potential, deprivation-weighted water consumption (WDP)	2

Disclaimer 1 – This impact category deals mainly with the eventual impact of low dose ionizing radiation on human health of the nuclear fuel cycle. It does not consider effects due to possible nuclear accidents, occupational exposure nor due to radioactive waste disposal in underground facilities. Potential ionizing radiation from the soil, from radon and from some construction materials is also not measured by this indicator.

Potential Comparative Toxic Unit for ecosystems (ETP-fw)

Potential Comparative Toxic Unit for humans (HTP-c)

Potential Comparative Toxic Unit for humans (HTP-nc)

Potential Soil quality index (SQP)

Disclaimer 2 – The results of this environmental impact indicator shall be used with care as the uncertainties on these results are high or as there is limited experienced with the indicator

2

2

2

2

ILCD type / level



Resource use

Indicator	Unit	A1-A3	A4	C1*	C2	C3	C4	
PEE	MJ	1.11E+01	3.61E-03	0	5.28E-03	1.99E-01	2.29E-03	
PEM	MJ	0.00E+00	0.00E+00	0	0.00E+00	0.00E+00	0.00E+00	
Е	MJ	1.11E+01	3.61E-03	0	5.28E-03	1.99E-01	2.29E-03	
RPE	MJ	2.38E+01	2.83E-01	0	4.13E-01	1.45E+00	1.23E-02	
.PM	MJ	0.00E+00	0.00E+00	0	0.00E+00	0.00E+00	0.00E+00	
PE	MJ	2.38E+01	2.83E-01	0	4.13E-01	1.45E+00	1.23E-02	
	kg	8.89E-01	0.00E+00	0	0.00E+00	0.00E+00	0.00E+00	
7	MJ	0.00E+00	0.00E+00	0	0.00E+00	0.00E+00	0.00E+00	
RSF	MJ	0.00E+00	0.00E+00	0	0.00E+00	0.00E+00	0.00E+00	
	m^3	7.35E-02	3.37E-05	0	4.91E-05	8.09E-04	1.78E-05	

RPEE Renewable primary energy resources used as energy carrier; **RPEM** Renewable primary energy resources used as raw materials; **TPE** Total use of renewable primary energy resources; **NRPE** Nonrenewable primary energy resources used as energy carrier; **NRPM** Non-renewable primary energy resources used as materials; **TRPE** Total use of non-renewable primary energy resources; **SM** Use of secondary materials; **RSF** Use of renewable secondary fuels; **NRSF** Use of non-renewable secondary fuels; **W** Use of net fresh water

*C1 is assumed negligible, and the value is therefore set equal to zero. To show the uncertainty for this assumption, no decimals are used.

End of life - Waste

Indicator	Unit	A1-A3	A4	C1*	C2	С3	C4	D
HW	kg	1.86E-03	6.85E-07	0	1.00E-06	6.17E-03	1.51E-08	-3.21E-04
NHW	kg	9.41E-01	2.81E-02	0	4.08E-02	1.25E+00	8.22E-02	-5.39E-01
RW	kg	1.02E-04	1.92E-06	0	2.80E-06	4.25E-06	8.49E-08	-5.59E-05

HW Hazardous waste disposed; NHW Non-hazardous waste disposed; RW Radioactive waste disposed.

*C1 is assumed negligible, and the value is therefore set equal to zero. To show the uncertainty for this assumption, no decimals are used.

End of life – output flow

Indicator	Unit	A1-A3	A4	C1*	C2	C3	C4
CR	kg	0.00E+00	0.00E+00	0	0.00E+00	0.00E+00	0.00E+00
MR	kg	7.99E-01	0.00E+00	0	0.00E+00	9.33E-01	0.00E+00
MER	kg	0.00E+00	0.00E+00	0	0.00E+00	2.56E-02	0.00E+00
EEE	MJ	1.66E-04	0.00E+00	0	0.00E+00	0.00E+00	0.00E+00
ETE	MJ	2.98E-04	0.00E+00	0	0.00E+00	0.00E+00	0.00E+00

CR Components for reuse; **MR** Materials for recycling; **MER** Materials for energy recovery; **EEE** Exported electric energy; **ETE** Exported thermal energy.

*C1 is assumed negligible, and the value is therefore set equal to zero. To show the uncertainty for this assumption, no decimals are used.

Reading example: 9.0 E-03 = 9.0*10-3 = 0.009



Information describing the biogenic carbon content at the factory gate

Biogenic carbon content	Unit	Value
Biogenic carbon content in product	kg C	0
Biogenic carbon content in the accompanying packaging	kg C	0

Additional Norwegian requirements

Greenhouse gas emission from the use of electricity in the manufacturing phase

National production mix from import, low voltage (production of transmission lines, in addition to direct emissions and losses in grid) of applied electricity for the manufacturing process(A3).

National electricity grid	Unit	Value
Spanish electricity for Azuqueca	kg CO2 -eq/kWh	0.33
Luxembourg electricity for Clervaux	kg CO2 -eq/kWh	0.53
UK electricity for Wrexham	kg CO2 -eq/kWh	0.31

Additional environmental impact indicators required in NPCR Part A for construction products

In order to increase the transparency of biogenic carbon contribution to climate impact, the indicator GWP-IOBC is required as it declares climate impacts calculated according to the principle of instantaneous oxidation. GWP-IOBC is also referred to as GWP-GHG in context to Swedish public procurement legislation.

Indicator	Unit	A1-A3	A4	C1*	C2	С3	C4	D
GWP-IOBC	kg CO2 eq	1.86E+00	2.61E-02	0	2.56E-02	2.47E-01	5.26E-04	-1.11E+00

GWP-IOBC Global warming potential calculated according to the principle of instantaneous oxidation.

Hazardous substances

The declaration is based upon reference to threshold values and/or test results and/or material safety data sheets provided to EPD verifiers. Documentation available upon request to EPD owner.

- X The product contains no substances given by the REACH Candidate list or the Norwegian priority list.
- ☐ The product contains substances given by the REACH Candidate list or the Norwegian priority list that are less than 0,1 % by weight.
- ☐ The product contains dangerous substances, more then 0,1% by weight, given by the REACH Candidate List or the Norwegian Priority list, see table.
- ☐ The product contains no substances given by the REACH Candidate list or the Norwegian priority list. The product is classified as hazardous waste (Avfallsforskriften, Annex III), see table.

^{*}C1 is assumed negligible, and the value is therefore set equal to zero. To show the uncertainty for this assumption, no decimals are used.



Indoor environment

Not relevant

Carbon footprint

An individual carbon footprint has not been worked out for the product but impacts connected to climate change is reported in this EPD.

Bibliography

Boin, U. and van Houwelingen, J. 2011	Collection of aluminium from buildings in Europe. Delft: Delft University of Technology				
European Aluminium Association. 2013	Product Category Rules (PCR) for Aluminium Building Products. PCR developed within the EAA EPD program. Brussels: EAA				
Hydro: 2023	Aluminium recycling. Available at: https://www.hydro.com/en-NO/aluminium/about-aluminium/aluminium-recycling/				
ISO 14025:2010	Environmental labels and declarations - Type III environmental declarations - Principles and procedures				
ISO 14044:2006	Environmental management - Life cycle assessment - Requirements and guidelines				
Ecoinvent:2022	ecoinvent, v. 3.8. LCI database published by ecoinvent				
EN 486:2009	Aluminium and aluminium alloys – Extrusion ingots – Specifications				
EN 15804:2012+A2:2019	Sustainability of construction works - Environmental product declaration - Core rules for the product category of construction products				
ISO 21930:2007	Sustainability in building construction - Environmental declaration of building products				
NPCR:2021	NPCR Part A: Construction products and services. Version 2.0. Issue date: 24.03.2021. Valid to: 24.03.2026				
NPCR 013:2021	NPCR 013 Version 3.0 Part B for Steel and Aluminium Construction Products (references to EN 15804+A2). Issue date: 06.10.2021. Valid to: 10.04.2024				
NEPD-1893-768:2019	Environmental Product Declaration. Hydro Aluminium Extrusion Ingot Europe				
Pauna, V.; Brekke, A; and Biedacha, M.	LCI/LCA report: Background report for the Environmental Product Declarations for CIRCAL aluminium extrusion ingot and aluminium extrusion ingot from seven different aluminium recycling plants				
Pré:2022 Wernet, G., Bauer, C., Steubing, B., Reinhard, J., Moreno-Ruiz, E., and Weidema, B., 2016	SimaPro v. 9.3. LCA software The ecoinvent database version 3 (part I): overview and methodology. <i>The International Journal of Life Cycle Assessment</i> , [online] 21(9), pp.1218–1230. (Version 3.8, published in 2022 is used for the modelling)				

15













Program Operator	Phone	+47 23 08 80 00
The Norwegian EPD		
Foundation		
Post Box 5250 Majorstuen,	e-mail:	nest@and navga na
0303 Oslo	e-man:	post@epd-norge.no
Norway	Web:	www.epd-norge.no
Publisher	Phone	+47 23 08 80 00
The Norwegian EPD		
Foundation		
Post Box 5250 Majorstuen,	e-mail:	nest@and names no
0303 Oslo	e-man:	post@epd-norge.no
Norway	Web:	www.epd-norge.no
Hydro Aluminium AS		
Drammensveien 263, N-0240	e-mail:	greener.aluminium@hydro.com
Oslo	e-iliali.	greener.aiummum@nyuro.com
Norway	Web:	www.hydro.com
Hydro Aluminium AS		
Author of the life cycle	Phone:	+47 95 88 34 70
assessment	riione.	+47 93 00 34 7U
NORSUS AS		
Stadion 4, 1671 Kråkerøy	e-mail:	post@norsus.no
Norway	Web:	www.norsus.no
ECO Platform	web	www.eco-platform.org
ECO Portal	web	ECO Portal