




Environmental product declaration

in accordance with ISO 14025 and EN 15804+A2

Datakabel Kategori 6A U/FTP



dGlink Category 6A U/FTP system Dca cable LSZ



Elektroskandia



The Norwegian EPD Foundation

Owner of the declaration:

Elektroskandia Norge AS

Product:

Datakabel Kategori 6A U/FTP

Declared unit:

1 m

This declaration is based on Product Category Rules:

CEN Standard EN 15804:2012+A2:2019 serves as core PCR

NPCR 027:2020 Part B for Electrical cables and wires

Program operator:

The Norwegian EPD Foundation

Declaration number:

NEPD-6214-5463-EN

Registration number:

NEPD-6214-5463-EN

Issue date: 04.03.2024

Valid to: 04.03.2029

EPD software:

LCAno EPD generator ID: 233859



General information

Product

Datakabel Kategori 6A U/FTP

Program operator:

Post Box 5250 Majorstuen, 0303 Oslo, Norway The Norwegian EPD Foundation Phone: +47 23 08 80 00 web: post@epd-norge.no

Declaration number:

NEPD-6214-5463-EN

This declaration is based on Product Category Rules:

CEN Standard EN 15804:2012+A2:2019 serves as core PCR NPCR 027:2020 Part B for Electrical cables and wires

Statement of liability:

The owner of the declaration shall be liable for the underlying information and evidence. EPD Norway shall not be liable with respect to manufacturer information, life cycle assessment data and evidences.

Declared unit:

1 m Datakabel Kategori 6A U/FTP

Declared unit with option:

A1,A2,A3,A4,A5,C1,C2,C3,C4,D

Functional unit:

1 m installed Datakabel Kategori 6A U/FTP, including waste treatment at end-of-life

General information on verification of EPD from EPD tools:

Independent verification of data, other environmental information and the declaration according to ISO 14025:2010, § 8.1.3 and § 8.1.4. Verification of each EPD is made according to EPD-Norway's guidelines for verification and approval requiring that tools are i) integrated into the company's environmental management system, ii) the procedures for use of the EPD tool are approved by EPD-Norway, and iii) the process is reviewed annually by an independent third party verifier. See Appendix G of EPD-Norway's General Programme Instructions for further information on EPD tools

Verification of EPD tool:

Independent third party verification of the EPD tool, background data and test-EPD in accordance with EPDNorway's procedures and guidelines for verification and approval of EPD tools. Approval number: NEPDT32.

Third party verifier:

Vito D'Incognito, Take Care International

(no signature required)

Owner of the declaration:

Elektroskandia Norge AS Contact person: Nils - Arne Grande Phone: +47 97 66 22 12 e-mail: nils-arne.grande@onninen.com

Manufacturer:

Maxeta AS Amtmand Aallsgate 89 3716 Skien, Norway

Place of production:

Maxeta AS production site (China) Jiangsu Area 215625 Jiangsu, China

Management system:

ISO 14001, ISO 9001

Organisation no:

977 454 700

Issue date: 04.03.2024

Valid to: 04.03.2029

Year of study:

2022

Comparability:

EPD of construction products may not be comparable if they not comply with EN 15804 and seen in a building context.

Development and verification of EPD:

The declaration is created using EPD tool lca.tools ver EPD2022.03, developed by LCA.no. The EPD tool is integrated in the company's management system, and has been approved by EPD Norway. Approval number:

Developer of EPD: Roar Kristoffersen - Maxeta

Reviewer of company-specific input data and EPD: Nils Arne Grande, Elektroskandia Norge AS

Approved:

Håkon Hauan Managing Director of EPD-Norway



Product

Product description:

LAN cable Category 6A U/FTP cable applicable for indoor installation in public and private buildings, Industry buildings, office buildings, etc.

Product specification

Category 6A U/FTP cable

Materials	kg	%
Metal - Aluminium	0,02	41,52
Metal - Copper	0,02	36,35
Plastic - Polyethylene (LDPE)	0,01	10,66
Thermoplastic elastomers (TPE)	0,01	11,47
Total	0,05	

Packaging	kg	%
Packaging - Plastic	0,00	13,04
Packaging - Wood	0,01	86,96
Total incl. packaging	0,06	

Technical data:

Diameter 7,5mm +/- 0,5mm

Market:

Scandinavia

Reference service life, product

30

Reference service life, building or construction works

30

LCA: Calculation rules

Declared unit:

1 m Datakabel Kategori 6A U/FTP

Cut-off criteria:

All major raw materials and all the essential energy is included. The production processes for raw materials and energy flows with very small amounts (less than 1%) are not included. These cut-off criteria do not apply for hazardous materials and substances.

Allocation:

The allocation is made in accordance with the provisions of EN 15804. Incoming energy and water and waste production in-house is allocated equally among all products through mass allocation. Effects of primary production of recycled materials is allocated to the main product in which the material was used. The recycling process and transportation of the material is allocated to this analysis.

Data quality:

Specific data for the product composition are provided by the manufacturer. The data represent the production of the declared product and were collected for EPD development in the year of study. Background data is based on EPDs according to EN 15804 and different LCA databases. The data quality of the raw materials in A1 is presented in the table below.

Materials	Source	Data quality	Year
Metal - Aluminium	Modified ecoinvent 3.6	Database	2019
Metal - Copper	ecoinvent 3.6	Database	2019
Packaging - Plastic	ecoinvent 3.6	Database	2019
Packaging - Wood	modified ecoinvent 3.6	Database	2019
Plastic - Polyethylene (LDPE)	ecoinvent 3.6	Database	2019
Thermoplastic elastomers (TPE)	ecoinvent 3.6	Database	2019

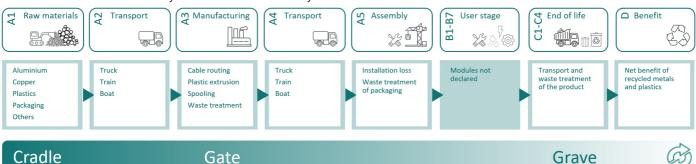


System boundaries (X=included, MND=module not declared, MNR=module not relevant)

	P	roduct stag	je		uction on stage		Use stage				End of life stage				Beyond the system boundaries		
Raw	materials	Transport	Manufacturing	Transport	Assembly	Use	Maintenance	Repair	Replacement	Refurbishment	Operational energy use	Operational water use	De- construction demolition	Transport	Waste processing	Disposal	Reuse-Recovery- Recycling-potential
A	41	A2	A3	A4	A5	В1	B2	В3	B4	B5	В6	В7	C1	C2	C3	C4	D
2	Χ	Х	Х	Χ	Χ	MND	MND	MND	MND	MND	MND	MND	Х	Χ	Х	Χ	X

System boundary:

The flowchart below illustrates the system boundaries of the analysis:



Additional technical information:



LCA: Scenarios and additional technical information

The following information describe the scenarios in the different modules of the EPD.

Module A4 = 300 km considered as the average transport between warehouse to customer

Modules A5 = 1,5 % product losses during installation are estimated by the company. No energy use has been quantified since installation in buildings is often done by manual labour. Use of portable electrical devices (e.g., drill) usually have low energy requirements falling under the cut-off criterion of 1%.

Module C1 = de-construction in buildings is often done by manual labour. Use of portable electrical devices (e.g., drill) usually have low energy requirements falling under the cut-off criterion of 1%.

Module C2 = 20 km is considered the average default transport from demolition to waste treatment facility.

Modules C3 and C4 = Waste treatment of the product follows the default values provided in EN 50693, Product Category Rules for life cycle assessments of electronic and electrical products and systems, table G.4. This table specified how different types of raw materials used in A1 will likely be treated during the end-of-life of the product. Waste treatments in C3 include material recycling and incineration with and without energy recovery and fly ash extraction. Disposal in C4 consist of landfilling of different waste fractions and of ashes.

Module D = The recyclability of metals and plastics allows the producers a credit for the net scrap that is produced at the end of a product's life. The benefits from recycling of net scrap are described in formula from EN 15804:2012+A2:2019. Substitution of heat and electricity generated by the incineration with energy recovery of plastics is also calculated in module D.

Transport from production place to user (A4)	Capacity utilisation (incl. return) %	Distance (km)	Fuel/Energy Consumption	Unit	Value (Liter/tonne)
Ship, Freight, Transoceanic (km)	65,0 %	21357	0,003	l/tkm	64,07
Truck, 16-32 tonnes, EURO 5 (kgkm) - Rest of the world	38,8 %	30	0,045	l/tkm	1,35
Truck, 16-32 tonnes, EURO 5 (km)	36,7 %	40	0,044	l/tkm	1,76
Truck, 16-32 tonnes, EURO 6 (km)	36,7 %	300	0,043	l/tkm	12,90
Assembly (A5)	Unit	Value			
Product loss during installation (percentage of cable)	Units/DU	0,02			
Waste, packaging, wood, plywood, hardwood, oak, 10% water content, for indoor use (kg) - RoW	kg	0,01			
Waste, plastic, mixture, to average treatment - A5 including transport (kg)	kg	0,00			
Transport to waste processing (C2)	Capacity utilisation (incl. return) %	Distance (km)	Fuel/Energy Consumption	Unit	Value (Liter/tonne)
Truck, 16-32 tonnes, EURO 6 (km)	36,7 %	20	0,043	l/tkm	0,86
Waste processing (C3)	Unit	Value			
Aluminium to recycling (kg)	kg	0,01			
Copper to recycling (kg)	kg	0,01			
Waste treatment of plastic mixture, incineration with energy recovery and fly ash extraction (kg)	kg	0,00			
Waste treatment of polyethylene (PE), incineration with energy recovery and fly ash extraction (kg)	kg	0,00			
Disposal (C4)	Unit	Value			
Landfilling of aluminium (kg)	kg	0,01			
Landfilling of ashes from incineration of Plastic mixture, process per kg ashes and residues (kg)	kg	0,00			
Landfilling of ashes from incineration of Polyethylene (PE), process per kg ashes and residues (kg)	kg	0,00			
Landfilling of copper (kg)	kg	0,01			
Landfilling of plastic mixture (kg)	kg	0,01			
Benefits and loads beyond the system boundaries (D)	Unit	Value			
Substitution of electricity (MJ)	MJ	0,01			
Substitution of primary aluminium with net scrap (kg)	kg	0,00			
Substitution of primary copper with net scrap (kg)	kg	0,01			
Substitution of thermal energy, district heating (MJ)	МЈ	0,14			



LCA: Results

The LCA results are presented below for the declared unit defined on page 2 of the EPD document.

Envir	onmental imp	act										
	Indicator	Unit	A1	A2	A3	A4	A5	C1	C2	C3	C4	D
	GWP-total	kg CO ₂ - eq	4,02E-01	1,65E-03	4,46E-01	1,44E-02	2,16E-02	0	1,80E-04	1,46E-02	8, 19E-04	-3,54E-02
	GWP-fossil	kg CO ₂ - eq	4,03E-01	1,65E-03	4,46E-01	1,44E-02	1,34E-02	0	1,80E-04	1,46E-02	8, 19E-04	-3,49E-02
	GWP-biogenic	kg CO ₂ - eq	-1,86E-03	7,46E-07	4,99E-04	4,42E-06	8,23E-03	0	7,44E-08	2,09E-07	5,83E-08	-1,59E-04
	GWP-luluc	kg CO ₂ - eq	2,76E-04	1,01E-06	2,12E-04	8,84E-06	7,51E-06	0	6,40E-08	3,65E-08	8,73E-08	-3,90E-04
	ODP	kg CFC11 - eq	2,16E-07	3,47E-10	3,66E-08	3,11E-09	3,87E-09	0	4,10E-11	2,10E-11	7,20E-11	-6,03E-05
	AP	mol H+ -eq	1,62E-02	8,50E-06	8,44E-04	3,70E-04	2,62E-04	0	5,16E-07	2,46E-06	1,92E-06	-2,80E-03
**	EP-FreshWater	kg P -eq	1,52E-04	1,62E-08	7,42E-06	7,29E-08	2,40E-06	0	1,44E-09	1,90E-09	4,09E-09	-1,88E-05
	EP-Marine	kg N -eq	6,82E-04	2,86E-06	1,70E-04	9,07E-05	1,48E-05	0	1,02E-07	1,18E-06	1,34E-06	-1,27E-04
	EP-Terrestial	mol N - eq	9,17E-03	3,16E-05	1,87E-03	1,01E-03	1,87E-04	0	1,14E-06	1,23E-05	7,73E-06	-1,90E-03
	POCP	kg NMVOC -eq	2,92E-03	9,00E-06	6,94E-04	2,64E-04	5,98E-05	0	4,38E-07	2,96E-06	2,32E-06	-5,26E-04
	ADP- minerals&metals ¹	kg Sb- eq	1,05E-04	3,83E-08	4,11E-06	1,74E-07	1,65E-06	0	4,96E-09	1,01E-09	1,89E-09	-1,49E-05
	ADP-fossil ¹	МЈ	5,44E+00	2,38E-02	2,23E+00	1,92E-01	1,20E-01	0	2,72E-03	1,44E-03	5,70E-03	-3,85E-01
%	WDP ¹	m^3	1,08E+00	1,24E-02	4,86E+00	7,42E-02	9,57E-02	0	2,63E-03	7,81E-03	1,25E-01	-9,68E+00

GWP-total = Global Warming Potential total; GWP-fossil = Global Warming Potential fossil fuels; GWP-biogenic = Global Warming Potential biogenic; GWP-luluc = Global Warming Potential land use and land use change; ODP = Depletion potential of the stratospheric ozone layer; AP = Acidification potential, Accumulated Exceedance; EP-freshwater = Eutrophication potential, fraction of nutrients reaching freshwater end compartment: EP-marine = Eutrophication potential, fraction of nutrients reaching marine end compartment; EP-terrestrial = Eutrophication potential, Accumulated Exceedance; POCP = Formation potential of tropospheric ozone; ADP-minerals&metals = Abiotic depletion potential for non-fossil resources; ADP-fossil = Abiotic depletion for fossil resources potential; WDP = Water (user) deprivation potential, deprivation-weighted water consumption

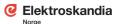
Remarks to environmental impacts

[&]quot;Reading example: 9,0 E-03 = 9,0*10-3 = 0,009"

^{*}INA Indicator Not Assessed

^{1.} The results of this environmental impact indicator shall be used with care as the uncertainties on these results are high or as there is limited experienced with the indicator





Addi	dditional environmental impact indicators											
Ind	licator	Unit	A1	A2	A3	A4	A5	C1	C2	C3	C4	D
	PM	Disease incidence	4,08E-08	1,01E-10	8,54E-09	2,11E-10	7,60E-10	0	1,10E-11	1,00E-11	3,40E-11	-7,02E-09
	IRP ²	kgBq U235 -eq	7,95E-03	1,00E-04	9,72E-03	8,26E-04	2,87E-04	0	1,19E-05	3,19E-06	3,58E-05	-1,26E-03
	ETP-fw ¹	CTUe	1,20E+02	1,90E-02	3,75E+00	1,20E-01	1,99E+00	0	2,01E-03	1,57E-02	8,23E+00	-2,49E+01
44.	HTP-c ¹	CTUh	3,05E-09	0,00E+00	2,37E-10	0,00E+00	4,90E-11	0	0,00E+00	0,00E+00	0,00E+00	-3,94E-10
26° E	HTP-nc ¹	CTUh	2,48E-07	1,50E-11	5,58E-09	4,00E-11	3,82E-09	0	2,00E-12	2,50E-11	7,00E-12	-3,03E-08
	SQP ¹	dimensionless	3,28E+00	1,64E-02	5,27E-01	5,41E-02	5,98E-02	0	1,90E-03	2,31E-04	1,25E-02	-3,93E-01

PM = Particulate Matter emissions; IRP = Ionizing radiation – human health; ETP-fw = Eco toxicity – freshwater; HTP-c = Human toxicity – cancer effects; HTP-nc = Human toxicity – non cancer effects; SQP = Potential Soil Quality Index (dimensionless)

[&]quot;Reading example: 9,0 E-03 = 9,0*10-3 = 0,009"

^{*}INA Indicator Not Assessed

^{1.} The results of this environmental impact indicator shall be used with care as the uncertainties on these results are high or as there is limited experienced with the indicator

^{2.} This impact category deals mainly with the eventual impact of low dose ionizing radiation on human health of the nuclear fuel cycle. It does not consider effects due to possible nuclear accidents, occupational exposure nor due to radioactive waste disposal in underground facilities. Potential ionizing radiation from the soil, from radon and from some construction materials is also not measured by this indicator.



Resource	e use											
Ind	licator	Unit	A1	A2	A3	A4	A5	C1	C2	C3	C4	D
	PERE	MJ	4,89E-01	3,18E-04	1,82E-01	1,66E-03	1,02E-02	0	3,89E-05	6,64E-05	6,77E-04	-2,14E-01
4	PERM	MJ	7,34E-02	0,00E+00	0,00E+00	0,00E+00	1,10E-03	0	0,00E+00	0,00E+00	0,00E+00	0,00E+00
F3	PERT	MJ	6,08E-01	3,18E-04	1,82E-01	1,66E-03	1,19E-02	0	3,89E-05	6,64E-05	6,77E-04	-2,14E-01
	PENRE	MJ	5,00E+00	2,38E-02	2,23E+00	1,92E-01	1,14E-01	0	2,72E-03	1,44E-03	5,70E-03	-3,85E-01
År	PENRM	MJ	4,43E-01	0,00E+00	0,00E+00	0,00E+00	-3,11E-02	0	0,00E+00	-3,91E-01	0,00E+00	0,00E+00
IA	PENRT	MJ	5,44E+00	2,38E-02	2,23E+00	1,92E-01	8,25E-02	0	2,72E-03	-3,89E-01	5,70E-03	-3,85E-01
	SM	kg	1,65E-02	0,00E+00	8,40E-05	0,00E+00	2,49E-04	0	0,00E+00	0,00E+00	6,70E-05	4,65E-03
2	RSF	MJ	2,18E-03	1,02E-05	2,52E-03	4,80E-05	7,28E-05	0	1,39E-06	1,53E-06	1,40E-05	3,95E-04
<u>M</u>	NRSF	MJ	3,59E-03	5,08E-05	1,43E-02	4,15E-04	2,87E-04	0	4,97E-06	0,00E+00	1,17E-05	-3,25E-03
8	FW	m ³	3,96E-03	2,89E-06	9,78E-02	1,28E-05	1,53E-03	0	2,91E-07	9,24E-06	7,38E-06	-9,34E-04

PERE = Use of renewable primary energy excluding renewable primary energy resources used as raw materials; PERM = Use of renewable primary energy resources used as raw materials; PERT = Total use of renewable primary energy resources; PENRE = Use of non renewable primary energy resources used as raw materials; PENRM = Use of non renewable primary energy resources; SM = Use of secondary materials; PENRM = Use of renewable secondary fuels; NRSF = Use of non-renewable secondary fuels; FW = Net use of fresh water

[&]quot;Reading example: 9,0 E-03 = 9,0*10-3 = 0,009" *INA Indicator Not Assessed



0	Elektroskandia
	Norge

End of li	ind of life - Waste											
Ind	licator	Unit	A1	A2	A3	A4	A5	C1	C2	C3	C4	D
	HWD	kg	4,18E-03	2,03E-06	3,99E-03	8,77E-06	1,31E-04	0	1,40E-07	0,00E+00	5,79E-04	-1,04E-04
Ū	NHWD	kg	8,35E-02	9,67E-04	3,87E-02	2,77E-03	7,93E-03	0	1,32E-04	0,00E+00	1,90E-02	-1,32E-02
8	RWD	kg	8,09E-06	1,57E-07	8,43E-06	1,33E-06	2,71E-07	0	1,85E-08	0,00E+00	3,93E-08	-1,17E-06

HWD = Hazardous waste disposed; NHWD = Non-hazardous waste disposed; RWD = Radioactive waste disposed

"Reading example: 9,0 E-03 = 9,0*10-3 = 0,009" *INA Indicator Not Assessed

End of life	- Outpu	t flow										
Indica	ator	Unit	A1	A2	A3	A4	A5	C1	C2	C3	C4	D
@ D	CRU	kg	0,00E+00	0,00E+00	0,00E+00	0,00E+00	0,00E+00	0	0,00E+00	0,00E+00	0,00E+00	0,00E+00
\$\	MFR	kg	1,61E-05	0,00E+00	5,72E-01	0,00E+00	9,34E-03	0	0,00E+00	2,51E-02	6,13E-07	-1,82E-04
DF	MER	kg	5,00E-07	0,00E+00	1,25E-01	0,00E+00	6,96E-03	0	0,00E+00	5,45E-03	1,69E-06	-2,40E-05
₹ D	EEE	MJ	3,77E-06	0,00E+00	1,92E-01	0,00E+00	6,51E-03	0	0,00E+00	9,43E-03	1,57E-05	-5,87E-05
D0	EET	MJ	5,71E-05	0,00E+00	2,91E+00	0,00E+00	9,84E-02	0	0,00E+00	1,43E-01	2,37E-04	-8,89E-04

CRU = Components for re-use; MFR = Materials for recycling; MER = Materials for energy recovery; EEE = Exported energy electrical; EET = Exported energy thermal

"Reading example: 9,0 E-03 = 9,0*10-3 = 0,009" *INA Indicator Not Assessed

Biogenic Carbon Content								
Unit	At the factory gate							
kg C	2,39E-03							
kg C	0,00E+00							
	kg C							

Note: 1 kg biogenic carbon is equivalent to 44/12 kg CO2



Additional requirements

Greenhouse gas emissions from the use of electricity in the manufacturing phase

National production mix from import, low voltage (production of transmission lines, in addition to direct emissions and losses in grid) of applied electricity for the manufacturing process (A3).

Electricity mix	Data source	Amount	Unit
Electricity, China (kWh)	ecoinvent 3.6	1102,91	g CO2-eq/kWh
Electricity, Norway (kWh)	ecoinvent 3.6	24,33	g CO2-eq/kWh

Dangerous substances

The product contains no substances given by the REACH Candidate list.

Indoor environment

Additional Environmental Information

Additional environmental impact indicators required in NPCR Part A for construction products											
Indicator	Unit	A1	A2	A3	A4	A5	C1	C2	C3	C4	D
GWPIOBC	kg CO ₂ -eq	4,10E-01	1,65E-03	4,45E-01	1,44E-02	1,35E-02	0	1,80E-04	1,46E-02	8,65E-04	-2,61E-02

GWP-IOBC: Global warming potential calculated according to the principle of instantaneous oxidation. In order to increase the transparency of biogenic carbon contribution to climate impact, the indicator GWP-IOBC is required as it declares climate impacts calculated according to the principle of instantaneous oxidation. GWP-IOBC is also referred to as GWP-GHG in context to Swedish public procurement legislation.



Bibliography

ISO 14025:2010. Environmental labels and declarations - Type III environmental declarations - Principles and procedures. International Organization for Standardization.

ISO 14044:2006. Environmental management - Life cycle assessment - Requirements and guidelines. International Organization for Standardization.

EN 15804:2012+A2:2019. Environmental product declaration - Core rules for the product category of construction products. European Committee for Standardization.

ISO 21930:2017. Sustainability in buildings and civil engineering works - Core rules for environmental product declarations of construction products. International Organization for Standardization.

EN 50693:2019. Product category rules for life cycle assessments of electronic and electrical products and systems. European Committee for Standardization.

Ecoinvent v3, 2019. Allocation, cut-off by classification. Swiss Centre of Life Cycle Inventories.

Iversen et al., (2021). eEPD v2021.09, background information for EPD generator tool system verification, LCA.no. Report number: 07.21. System verification report.

Philis et al., (2022). EPD generator for NPCR 027 part B for electrical wires and cables, background information for EPD generator application and LCA data, LCA.no Report number: 03.22. PCR verification report.

EPD Norway (2022). NPCR Part A: Construction products and services. The Norwegian EPD foundation. Version 2.0 published 24.03.2021.

EPD Norway (2022). NPCR 027 Part B for electrical cables and wires. The Norwagian EPD foundation. Version 2.0 published 01.03.2022.

	Program operator and publisher	Phone: +47 23 08 80 00
© epd-norway	The Norwegian EPD Foundation	e-mail: post@epd-norge.no
Global Program Operator	Post Box 5250 Majorstuen, 0303 Oslo, Norway	web: www.epd-norge.no
	Owner of the declaration:	Phone: +47 97 66 22 12
onninen <u>⊮</u> @ Elektroskandia	Elektroskandia Norge AS	e-mail: nils- arne.grande@onninen.com
Norge	Postboks 143, 1403 Langhus	web: elektroskandia.no
(LCA)	Author of the Life Cycle Assessment	Phone: +47 916 50 916
	LCA.no AS	e-mail: post@lca.no
	Dokka 6B, 1671	web: www.lca.no
	Developer of EPD generator	Phone: +47 916 50 916
(LCA ⁾	LCA.no AS	e-mail: post@lca.no
	Dokka 6B,1671 Kråkerøy	web: www.lca.no
ECO PLATFORM	ECO Platform	web: www.eco-platform.org
VERIFIED	ECO Portal	web: ECO Portal